

July 2023 Provider Claims and Billing Manual



Claim Filing	5
Claims filed with the Plan are subject to the following procedures:	5
Claim Filing Deadlines	7
Exceptions	7
Refunds for Claims Overpayments or Errors	8
Claim Form Field Requirements	11
Required Fields (CMS 1500 Claim Form):	11
Required Fields (UB-04 Claim Form):	25
Special Instructions and Examples for CMS 1500, UB-04 and EDI Claim Submissions	61
I. Supplemental Information	61
II. Provider Preventable Conditions Payment Policy and Instructions for Submission Indicators for Primary and Secondary Diagnoses	
Common Causes of Claim Processing Delays, Rejections or Denials	68
ELECTRONIC CLAIMS SUBMISSION (EDI)	72
Electronic Claims	72
Hardware/Software Requirements	73
Contracting with Change Healthcare and Other Electronic Vendors	73
Contacting the EDI Technical Support Group	73
Specific Data Record Requirements	74
Electronic Claim Flow Description	74
Invalid Electronic Claim Record Rejections/Denials	75
Plan Specific Electronic Edit Requirements	75
Exclusions	76
Common Rejections	78
Best Practices for Submitting Corrected Claims	78
Electronic Billing Inquiries	84
Guidance on Submitting Interim Claims	85
Tips for Accurate Diagnosis Coding: How to Minimize Retrospective Chart Review	87
Why are retrospective chart reviews necessary?	87
What is the significance of the ICD-10-CM Diagnosis code?	87
Have you coded for all chronic conditions for the enrollee?	87
What are your responsibilities?	88
Documentation Guidelines	88
Physician Documentation Tips	88

Physician Communication Tips	88
Supplemental Information	89
Allergy Testing/Immunotherapy	89
Ambulatory Surgical Centers	89
Anesthesia	90
Behavioral Health	90
Chemotherapy	90
Durable Medical Equipment	90
EPSDT Supplemental Billing Information	90
Newborn Care:	91
New Patient: Established Patient:	91
Completing the CMS 1500 or UB-04 Claim Form	91
Family Planning	93
Family Planning (non-obstetric)	93
Home Health Care (HHC)	93
Hospital Outpatient Diagnostic Services	93
Immunizations	94
Injectable Drugs	94
Maternity	94
Maternity Birthing Center (obstetric)	95
Maternity Delivery	95
Maternity Fetal Bio-Physical Profile	95
Pain Management	95
Physical/Occupational and Speech Therapies	96
Pre-Admission Testing	96
Sterilization	96
Termination of Pregnancy	96
Transplants	96
Vision Care Exams	97
Vision Claims	97
Weight Assessment and Counseling for Nutritional and Physical Activity (Child/Adoles	
Well Child Visits.	
Women's Preventive Health Services	
Provider Preventable Conditions and Critical Incidents.	97

Health Care Acquired Conditions (HCAC)	98
Reporting Critical Incidents	99
Reporting Provider Preventable Conditions	99
Reimbursement Policy	99
Multiple Surgical Reduction Payment Policy	99
Prospective Claims Editing Policy	100
Most Common Claims Errors for CMS-1500	101
Most Common Claims Errors for UB-04	103
NOTES	106

Claim Filing

AmeriHealth Caritas District of Columbia, hereafter referred to as the Plan (where appropriate), is required by District of Columbia and federal regulations to capture specific data regarding services rendered to its enrollees. All billing requirements must be adhered to by the provider in order to ensure timely processing of claims.

Important: In accordance with 42 C.F.R. §438.602(b), health care providers interested in participating in the AmeriHealth Caritas DC network must be screened and enrolled as a Medicaid provider by the Department of Health Care Finance and shall be periodically reenrolled.

This applies to non-participating in and/or out of the District providers as well.

When required data elements are missing or are invalid, claims will be <u>rejected</u> by the Plan for correction and re-submission.

Claims for all services provided to Plan enrollees must be submitted by the provider who performed the services.

Claims filed with the Plan are subject to the following procedures:

- Verification that all required fields are completed on the CMS 1500 or UB-04 forms.
- Verification that all Diagnosis and Procedure Codes are valid for the date of service.
- Verification of electronic claims against 837 edits at Change Healthcare™ (formerly Emdeon, and heretofore referred to as Change Healthcare).
- Verification of enrollee eligibility for services under the Plan during the time period in which services were provided.
- Verification that the services were provided by a participating provider or that the "out of plan" provider has received authorization to provide services to the eligible enrollee.
- Verification that the provider participated with the Medical Assistance program at the time of service.
- Verification that an authorization has been given for services that require prior authorization by the Plan.
- Verification of whether there is Medicare coverage or any other third party resources and, if so, the Plan is the "payer of last resort" on all claims submitted to the Plan.
- All 837 claims should be compliant with SNIP level 4 standards, with exception to provider secondary identification numbers (Provider legacy, Commercial, State ID, UPIN and Location Numbers).
- 837 claims with Claim Attachments should be sent only with Claim Attachment Report Type codes (PWK01) listed under Field #19 for CMS-1500 Claim Form and Field #80 for UB-04 Claim Form.

Important: *Rejected claims* are those returned to provider or EDI source without being processed or adjudicated, due to a billing issue and defined as claims with missing or invalid data elements, such as the provider tax identification number or enrollee ID number. Rejected claims are not registered in the claim processing system and can be re-submitted as a new claim. Claims originally rejected for missing or invalid data elements must be re-submitted with all necessary and valid data within 365 calendar days from the date services were rendered (or the date of discharge for inpatient admissions).

Rejected claims.

- Rejected paper claims have a letter attached with a document control number (DCN).
- A DCN is **not** an ACDC claim number. **Rebilling of a rejected claim should be done as an original claim.**

• Since rejected claims are considered original claims the **timely filing limits** should be followed.

Important: *Denied Claims* are those that were processed in the claims system. They may have a payment attached or may have been denied. A corrected claim (see below) may be submitted to have the claim reprocessed.

Important: <u>Corrected claim</u> is defined as a claim that ACDC paid based on the information submitted, but the provider submits a claim correcting the original data. A corrected claim must be submitted within 365 days of the original date of service. The original claim number must be submitted as indicated below as well as the correct frequency code.

- o You can find the original claim number from the 835 ERA, the paper Remittance Advice or from the claim status search in NaviNet®.
- If you do not have the claim number, then you may need to wait for the original claim to be processed or conduct further research on NaviNet® to get the claim number.
- Corrected/replacement and voided claims may be sent electronically or on paper.
 - o If sent electronically, the *claim frequency code* (found in the 2300 Claim Loop in the field CLM05-3 of the HIPAA Implementation Guide for 837 Claim Files) may only contain the values '7' for the Replacement (correction) of a prior claim and '8' for the void of a prior claim. The value '6' should no longer be sent.
 - In addition, the submitter must also provide the original Plan claim number in *Payer Claim Control Number* (found in the 2300 Claim Loop in the REF*F8 segment of the HIPAA Implementation Guide for 837 Claim Files).

Note: These requirements apply to claims submitted on paper or electronically.

* For more information on EDI, review the section titled Electronic Data Interchange (EDI) for Medical and Hospital claims in this booklet.

Claim Mailing Instructions

Submit claims to the Plan at the following address:

AmeriHealth Caritas DC/Medicaid Attn: Claims Processing Department P.O. Box 7342 London, KY 40742 OR

AmeriHealth Caritas DC/Alliance Attn: Claims Processing Department P.O. Box 7354 London, KY 40742

Claim Filing Deadlines

Original invoices must be submitted to the Plan <u>within 365 calendar days</u> from the date services were rendered or compensable items were provided.

Re-submission of previously denied claims with corrections and requests for adjustments must be submitted <u>within 365 calendar days</u> from the date services were rendered or compensable items were provided.

Please allow for normal processing time before re-submitting a claim either through the EDI or paper process. This will reduce the possibility of your claim being rejected as a duplicate claim. Claims are not considered as received under timely filing guidelines if rejected for missing or invalid provider or enrollee data.

Note: Claims must be received by the EDI vendor by 9:00 p.m. in order to be transmitted to the Plan the next business day.

Exceptions

Claims with Explanation of Benefits (EOBs) from primary insurers must be submitted within 60 days of the date of the primary insurer's EOB.

Important: Claims **originally rejected for missing or invalid data elements** must be corrected and re-submitted **within 365 calendar days from the date of service**. Rejected claims are not registered as received in the claim processing system. (Refer to the definitions of rejected and denied claims on page 4.)

Important: You may open a claims investigation via NaviNet with the claims adjustment inquiry function. Requests for adjustments may be submitted by telephone to Provider Claims Services at 202-408-2237 or 888-656-2383.

(Select the prompts for the correct Plan, and then, select the prompt for claim issues.) If submitting via paper or EDI, please include the original claim number.

If you prefer to write, please address the letter to:

Claim Processing Department AmeriHealth Caritas District of Columbia Health Plan P.O. Box 7358 London, KY 40742

Electronically:

Mark claim frequency code "7" and use CLM05-3 to report claim adjustments electronically. Include the original claim number.

Outpatient medical appeals must be submitted in writing to:

Claim Processing Department AmeriHealth Caritas District of Columbia Health Plan P.O. Box 7118 London, KY 40742

Inpatient medical appeals must be submitted in writing to:

Claim Processing Department AmeriHealth Caritas District of Columbia Health Plan P.O. Box 7359 London, KY 40742

Written Disputes should be mailed to:

AmeriHealth Caritas DC Attn: Claim Disputes P.O. Box 7358 London, KY 40742

Refer to the Provider Manual for complete instructions on submitting appeals.

Note: AmeriHealth Caritas DC EDI

Payer ID#: 77002.

Refunds for Claims Overpayments or Errors

The Plan and the Department of Health Care Finance (DHCF) encourage providers to conduct regular self-audits to ensure accurate payment.

Medicaid program funds that were improperly paid or overpaid must be returned. If the provider's practice determines that it has received overpayments or improper payments, the provider is required to make immediate arrangements to return the funds to the Plan or follow the DHCF protocols for returning improper payments or overpayment.

A. Contact Provider Claim Services at 202-408-2237 or 888-656-2383 to arrange the repayment.

There are two ways to return overpayments to the Plan:

- 1. Have the Plan deduct the overpayment/improper payment amount from future claims payments.
- 2. Submit a check for the overpayment/improper amount directly to:

Providers are required to return the identified funds to AmeriHealth Caritas DC by submitting a refund check directly to the appropriate claims processing department:

AmeriHealth Caritas DC/Medicaid Attn: Provider Refunds P.O. Box 7342 London, KY 40742

AmeriHealth Caritas DC/Alliance

Attn: Provider Refunds

P.O. Box 7354 London, KY 40742

Note: Please include the enrollee's name and ID, date of service, and Claim ID.



IOVED BY NATIONAL UNIFORM CLAIM COMMITTEE (NUCC) 02/1 PICA	2	FEA	_
MEDICARE MEDICAID TRICARE CHAMP	HEALTH PLAN BLK LUNG	Tin, INSURED'S LD, NUMBER (For Program in Item 1	_
Medicare#) (Medicard#) ((De:DoD#) (Mente TENT'S NAME (Last Name, First Name, Middle Initial)	2. PATTENT'S SIRTH DATE SEX	4. INSURED'S NAME (Last Name, First Name, Middle Initial)	_
ITIENT'S ADDRESS (No., Street)	6. PATJENT RELATIONSHIP TO INSURED	7. Insured's Adoress (No., Swed)	_
	Self Spouse Child Other		_
STAT	8. RESERVED FOR NUCC USE	CITY	-
CODE TELEPHONE (Include Area Code)		ZIP COOE TELEPHONIT (Include Aves Code)	d
THER INSURED'S NAME (Last Name, First Name, Middle Instal)	10. IS PATIENT'S CONCITION RELATED TO:	11.1MSUNED'S POLICY GROUP OR FECA NUMBER	7
HER INSURED'S POLICY OR GROUP NUMBER	a. EMPLOYMENT? (Ourrent of Previous)	INSURING DATE OF BIRTH	_
SSERVED FOR NUCC USE	b. AUTO ACCIDENT? PLACE (SIMU)	In OTHER CLAM ID ID AMAIN NUCCI	_
SERVED FOR NUCC USE	e, OTHER ACCIDENT?	INJURANCE PLAN NAME, OR PROGRAM NAME	_
	VES NO		
SURANCE PLAN NAME OR PROGRAM NAME	10s. CLAIM CODES (Designated by NUCC)	d, IS THERE ANOTHER HEALTH BENEFIT PLAN? YES NO: Wyee, complete flows 9, 9a, and 9d.	
READ BACK OF FORM SEFORE CONFULT ATJENT'S OR AUTHORIZED PERSON'S SKINATURE JAMPSON IN PROCESS I'VE DE MANUEL LES D	NO A SIGNATUS THEIR FORMS.	LJ, INSURED'S OR AUTHORIZED PERSON'S SIGNATURE I authorize payment of medical benefits to the undersigned physician or supplier	
anoresa Pis d'am, I elso requeul payment of government de elses.	M to make if or to the party who accounts ensignment	services described below.	
IGNED	DATE	SIGNED 16. DATES PATIENT UNABLE TO WORK IN CURRENT OCCUPATION MM DO TO THE TOWN OF THE TO	
QUAL	UAL DO YY	FROM TO	
	7a. MPI	18. HOSPITALIZATION DATES RELATED TO CURRENT SERVICES NAM DD YY FROM TO TO	
DOITIONAL CLAIM INFORMATION (Designated by NUOCI		20, OUTSIDE LAB? S CHARGES VES NO	
MONOR OR NATURE OF JUNEES OR MUURY RELIANDED TO SE	rvice (ne below (24E) ICD (nd.	22, RESUBMISSION ORIGINAL REF. NO.	
a c.	D. L	23. PRIOR AUTHORIZATION NUMBER	
J. L K. CATE(S) OF SERVICE B. C. D. PROC	L. L. DEDURES, SERVICES, OR SUPPLIES E.	F. G. M. h. J.	
	dein Unusual Circumstances) D[AGNO5]5		r
		NP1	
		NPI	
		NPI NPI	
		[FPF]	-
		NP1	
		NPI NPI	
EDERAL TAX LO, NUMBER SSN EIN 26, PATIENTS	ACCOUNT NO. 27. ACCEPT ASSIGNMENT? FOR girl, claims, see bus! VES NO	28. TOTAL CHARGE 29. AMOUNT PAID 30. Rovd for NUI	CC
IGNATURE OF PHYSICIAN OR SUPPLIER ICLUDING DEGREES OR CREDENTIALS corify that the statements on the reverse opty to this bij and are made a part thereof.	FACILITY LOCATION INFORMATION	33. BILLING PROVIDER INFO & PH # ()	1
a	b.	a. b.	
ED DATE ""		The state of the s	

Claim Form Field Requirements

The following charts describe the required fields that must be completed for the standard Centers for Medicare & Medicaid Services (CMS) CMS 1500 or UB-04 claim forms. If the field is required without exception, an "R" (Required) is noted in the "Required or Conditional" box. If completing the field is dependent upon certain circumstances, the requirement is listed as "C" (Conditional) and the relevant conditions are explained in the "Instructions and Comments" box.

The CMS 1500 claim form must be completed for all professional medical services, and the UB-04 claim form must be completed for all facility claims. **All claims must be submitted within the required filing deadline of 365** <u>days from the date of service</u>.

Although the following examples of claim filing requirements refer to paper claim forms, claim data requirements apply to all claim submissions, regardless of the method of submission (electronic or paper).

Required Fields (CMS 1500 Claim Form):

*Required [R] fields must be completed on all claims. Conditional [C] fields must be completed if the information applies to the situation or the service provided. Refer to the NUCC or NUBC Reference Manuals for additional information.

Field #	Field Description	Instructions and Comments	Required or Conditional*	Loop ID	Segment	Notes
N/A	Carrier Block			2010BB	NM103 N301 N302 N401 N402 N403	
1	Insurance Program Identification	Check only the type of health coverage applicable to the claim. This field indicates the payer to whom the claim is being filed.	R	2000B	SBR09	Titled Claim Filing Indicator code in 837P.
1a	Insured I.D. Number	Health Plan's enrollee identification number. If submitting a claim for a newborn that does not have an identification number, enter the mother's ID number. Enter the enrollee's ID number exactly the way it appears on their Plan-issued ID card.	R	2010BA	NM109	Titled Subscriber Primary Identifier in 837P.

Field	Field	Instructions and Comments	Required or	Loop ID	Segment	Notes
#	Description		Conditional*			-
2	Patient's Name (Last, First, Middle Initial)	Enter the patient's name as it appears on the enrollee's Health Plan I.D. card. If submitting a claim for a newborn that does not have an identification number, enter "Baby Girl" or "Baby Boy" and last name. Refer to page 69-70 for additional newborn billing information, including Multiple Births.	R	2010CA or 2010BA	NM103 NM104 NM105 NM107	
3	Patient's Birth Date / Sex	MMDDYY / M or F If submitting a claim for a newborn, enter the newborn's DOB/Sex	R	2010CA or 2010BA	DMG02 DMG03	Titled Gender in 837P.
4	Insured's Name (Last, First, Middle Initial)	Enter the patient's name as it appears on the enrollee's Health Plan I.D. card, or Enter the newborn's name when the patient is a newborn.	R	2010BA	NM103 NM104 NM105 NM107	Titled Subscriber in 837P.
5	Patient's Address (Number, Street, City, State, Zip+4) Telephone (include area code)	Enter the patient's complete address and telephone number. (Do not punctuate the address or phone number.)	R	2010CA	N301 N401 N402 N403 N404	
6	Patient Relationship To Insured	Always indicate self unless covered by someone else's insurance.	R	2000B 2000C	SBR02 PAT01	Titled Individual Relationship code in 837P.
7	Insured's Address (Number, Street, City, State, Zip+4 Code) Telephone	If same as the patient, enter "Same". Otherwise, enter insured's information.	С	2010BA	N301 N302 N401 N402	Titled Subscriber Address in 837P.

Field	Field	Instructions and Comments	Required or	Loop ID	Segment	Notes
#	Description		Conditional*			
	(Include Area Code)				N403	
8	Reserved for NUCC use		Not Required			
9	Other Insured's Name (Last, First, Middle Initial)	Refers to someone other than the patient. Completion of fields 9a through 9d is Required if patient is covered by another insurance plan. Enter the complete name of the insured.	C	2330A	NM103 NM104 NM105 NM107	If patient can be uniquely identified to the other provider in this loop by the unique enrollee ID then the patient is the subscriber and identified in this loop. Titled Other Subscriber Name in 837P.
9a	Other Insured's Policy Or Group #	Required if # 9 is completed.	С	2320	SBR03	Titled Group or Policy Number in 837P.
9b	Reserved for NUCC use		Not Required	N/A	N/A	Does not exist in 837P.
9c	Reserved for NUCC use		Not Required	N/A	N/A	Does not exist in 837P.
9d	Insurance Plan Name Or Program Name	Required if # 9 is completed. List name of other health plan, if applicable. Required when other insurance is available. Complete if more than one other	С	2320	SBR04	Titled other insurance group in 837P.

Field	Field	Instructions and Comments	Required or	Loop ID	Segment	Notes
#	Description		Conditional*			
		Medical insurance is available, or if 9a completed.				
10a, b,c	Is Patient's Condition Related To:	Indicate Yes or No for each category. Is condition related to: a) Employment b) Auto Accident c) Other Accident	R	2300	CLM11	Titled related causes code in 873P.
10d	Claim Codes (Designated by NUCC)	To comply with DHS' EPSDT reporting requirements, continue to use this field to report EPSDT referral codes as follows: YD – Dental (Required for Age 3 and above) YO – Other* YV – Vision YH – Hearing YB – Behavioral YM – Medical For all other claims Enter new Condition Codes as appropriate. Available 2-digit Condition Codes include nine codes for abortion services and four codes for worker's compensation. Please refer to NUCC for the complete list of codes. Examples include: • AD – Abortion Performed due to a Life Endangering Physical Condition Caused by, Arising from or Exacerbated by the Pregnancy Itself • W3 – Level 1 Appeal	C	2300	NTE	NTE 01 position – input "ADD" Upper case/capital format). NTE 02 position – first six character input "EPSDT=" (upper case/capital format where the sixth character will the = sign. Input applicable referral directly afte

Field	Field	Instructions and Comments	Required or	Loop ID	Segment	Notes
#	Description		Conditional*			
						For multiple code entries: Use "_" (underscore) to separate as follows: NTE*ADD*E PSDT=YD_Y M_YO~
11	Insured's Policy Group Or FECA #	Required when other insurance is available. Complete if more than one other Medical insurance is available, or if "yes" to 10a, b, and c. Enter the policy group or FECA number.	С	2000B	SBR03	Titled Subscriber Group or Policy # in 837P.
11a	Insured's Birth Date / Sex	Same as # 3. Required if 11 is completed.	С	2010BA	DMG02 DMG03	Titled Subscriber DOB and Gender on 837P.
11b	Other Claim ID	Enter the following qualifier and accompanying identifier to report the claim number assigned by the payer for worker's compensation or property and casualty: • Y4 – Property Casualty Claim Number Enter qualifier to the left of the vertical, dotted line; identifier to the right of the vertical, dotted, dotted line.	С	2010BA	REF01 REF02	Titled Other Claim ID in 837P.
11c	Insurance Plan Name Or Program Name	Enter name of Health Plan. Required if 11 is completed.	С	2000В	SBR04	Titled Subscriber Group Name in 837P.
11d	Is There Another	Y or N by check box.	R	2320		If yes, indicate Y for yes.

Field	Field	Instructions and Comments	Required or	Loop ID	Segment	Notes
#	Description	1	Conditional*			
	Health Benefit Plan?	If yes, complete # 9 a-d.				Presence of Loop 2320 indicates Y (yes) to the question on 837P.
12	Patient's Or Authorized Person's Signature	On the 837, the following values are addressed as follows at Change Healthcare: "A", "Y", "M", "O" or "R", then change to "Y", else send "I" (for "N" or "I").	R	2300	CLM09	Titled Release of Information code in 837P.
13	Insured's Or Authorized Person's Signature		C	2300	CLM08	Titled Benefit Assignment Indicator in 837P.
14	Date Of Current Illness Injury, Pregnancy (LMP)	MMDDYY or MMDDYYYY Enter applicable 3-digit qualifier to right of vertical dotted line. Qualifiers include: • 431 – Onset of Current Symptoms or Illness • 439 – Accident Date • 484 – Last Menstrual Period (LMP) Use the LMP for pregnancy. Example: 14.DATE OF CURRENT ILLNESS, INJURY, or PREGNANCY (LMP) 09 30 2005 QUAL 431	С	2300	DTP01 DTP03	
15	Other Date	MMDDYY or MMDDYYYY Enter applicable 3-digit qualifier between the left-hand set of vertical dotted lines. Qualifiers include:	С	2300	DTP01 DTP03	

Field	Field	Instructions and Comments	Required or	Loop ID	Segment	Notes
#	Description		Conditional*			
		 304 – Latest Visit or Consultation 453 – Acute Manifestation of a Chronic Condition 439 – Accident 455 – Last X-Ray 471 – Prescription 090 – Report Start (Assumed Care Date) 091 – Report End (Relinquished Care Date) 444 – First Visit or Consultation Example: Example: 				
16	Dates Patient Unable To Work In Current Occupation	QUAL 454 09 25 2005	C	2300	DTP01 DTP03	Titled Disability from Date and Work Return Date in 837P.
17	Name Of Referring Physician Or Other Source	Required if a provider other than the enrollee's primary care physician rendered invoiced services. Enter applicable 2-digit qualifier to left of vertical dotted line. If multiple providers are involved, enter one provider using the following priority order: 1. Referring Provider 2. Ordering Provider 3. Supervising Provider Qualifiers include: DN — Referring Provider DK — Ordering Provider DQ — Supervising Provider Example:	C	2310A (Referring) 2310D (Supervising) 2420E (Ordering)	NM 101 NM103 NM104 NM105 NM107	

	Field	Instructions and Comments	Required or	Loop ID	Segment	Notes
#	Description	instructions and comments	Conditional*	LOOP ID	Jeginent	Notes
17a	Other I.D. Number Of Referring Physician	Enter the Health Plan provider number for the referring physician. The qualifier indicating what the number represents is reported in the qualifier field to the immediate right of 17a. If the Other ID number is the Health Plan ID number, enter G2. If the Other ID number is another unique identifier, refer to the NUCC guidelines for the appropriate qualifier. The NUCC defines the following qualifiers: OB State License Number 1G Provider UPIN Number G2 Provider Commercial Number LU Location Number (This qualifier is used for Supervising Provider only.) Required if # 17 is completed.	C	2310A (Referring) 2010D (Supervising) 2420E (Ordering)	REF01 REF02	Titled Referring Provider Secondary Identifier, Supervising Provider Secondary Identifier, and Ordering Provider Secondary Identifier in 837P.
17b	National Provider Identifier (NPI)	Enter the NPI number of the referring provider, ordering provider or other source. Required if #17 is completed.	R	2310A (Referring) 2010D (Supervising) 2420E (Ordering)	NM109	Titled Referring Provider Identifier, Supervising Provider Identifier, and Ordering Provider Identifier in 837P.
18	Hospitalizatio n Dates Related To Current Services	Required when place of service is inpatient. MMDDYY (indicate from and to date)	С	2300	DPT01 DTP03	Titled Related Hospitalizati on Admission and Discharge

Field	Field	Instructions and Comments	Required or	Loop ID	Segment	Notes
#	Description	mistractions and comments	Conditional*	LOOP ID	Jeginene	Notes
						Dates in 837P.
19	Additional Claim Information (Designated by NUCC)	Enter additional claim information with identifying qualifiers as appropriate. For multiple items, enter three blank spaces before entering the next qualifier and data combination. The NUCC defines the following qualifiers: G2 Provider Commercial Number, ZZ Provider Taxonomy Claim Attachment Report Type codes in 837P defines the following qualifiers: 03 - Itemized Bill M1 - Medical Records for HAC review 04 - Single Case Agreement (SCA)/ LOA 05 - Advanced Beneficiary Notice (ABN) CK - Consent Form 06 - Manufacturer Suggested Retail Price /Invoice 07 - Electric Breast Pump Request Form 08 - CME Checklist consent forms (Child Medical Eval) EB - EOBs – for 275 attachments should only be used for non-covered or exhausted benefit letter CT - Certification of the Decision to Terminate Pregnancy AM - Ambulance Trip Notes/ Run Sheet	Not Required	2300	NTE PWK	
20	Outside Lab		С	2400	PS102	
21	Diagnosis Or Nature Of Illness Or Injury. (Relate To 24E)	Enter the codes to identify the patient's diagnosis and/or condition. List no more than 12 ICD diagnosis codes. Relate lines A – L to the lines of service in 24E by the letter of the line. Use the highest level of specificity. Do not provide narrative description in this field. Note: Claims with invalid diagnosis codes will be denied for payment. "E" codes are not acceptable as a primary diagnosis.)	R	2300	HIXX-02 Where XX = 01,02,03, 04,05,06, 07,08,09, 10,11,12	
22	Resubmission Code and/or Original Ref. No	This field is required for resubmissions or adjustments/corrected claims. Enter the appropriate bill frequency code (7 or 8 – see below) left justified in the Submission Code section, and the Claim ID# of the original claim in the Original Ref. No. section of this field. • 7 – Replacement of Prior Claim • 8 – Void/cancel of Prior Claim	Required for resubmitted or adjusted claims.	2300 2300	CLM05-3 REF02 Where REF01 = F8	Send the original claim if this field is used.
23	Prior Authorization Number	Enter the referral or authorization number. Refer to the Provider Manual	С	2300	REF02 Where	Titled Prior Authorizatio

Field	Field	Instructions and Comments	Required or	Loop ID	Segment	Notes
#	Description		Conditional*			
		to determine if services rendered require an authorization.			REF01 – G1	n Number in 837P.
	CLIA Number Locations	Laboratory Service Providers must enter CLIA number here for the location.			REF02 Where REF01 = 9F	Titled Referral Number in 837P.
		EDI claims: CLIA must be represented in the 2300 loop, REF02 element.		1	REF02 Where REF01 = X4	Titled CLIA Number in 837P.
24A	Date(s) Of Service	"From" date: MMDDYY. If the service was performed on one day leave "To" blank or re-enter "From" Date. See below for Important Note (instructions) for completing the shaded portion of field 24.	R	2400	DTP01 DTP03	Titled Service Date in 837P.
24B	Place Of Service	Enter the CMS standard place of service code. "00" for place of service is not acceptable.	R	2300	CLM05-1 SV105	Titled Facility Code Value in 837P. Titled Place of Service Code in 837P.
24C	EMG	This is an emergency indicator field. Enter Y for "Yes" or leave blank for "No" in the bottom (unshaded area of the field).	С	2400	SV109	Titled Emergency Indicator in 837P.
24D	Procedures, Services Or Supplies CPT/HCPCS Modifier	Procedure codes (5 digits) and modifiers (2 digits) must be valid for date of service. Note: Modifiers affecting reimbursement must be placed in the 1st modifier position	R	2400	SV101 (2- 6)	Titled Product/Service ID and Procedure Modifier in 837P.
		*See additional information below for EDI requirements				


	-1500 Claim	Instructions and Comments	Required or	Loop ID	Segment	Notes
#	Description	instructions and comments	Conditional*	Loop ID	Segment	Notes
24 E	Diagnosis Pointer	Diagnosis Pointer - Indicate the associated diagnosis by referencing the pointers listed in field 21 (1, 2, 3, or 4). Diagnosis codes must be valid ICD-10 codes for the date of service, and must be entered in field 21. Do not enter diagnosis codes in 24E. Note: The Plan can accept up to twelve (12) diagnosis pointers in this field. Diagnosis codes must be valid ICD codes for the date of service.	R	2400	SV107(1- 4)	Titled Diagnostic Code Pointe in 837P.
24F	Charges	Enter charges. A value must be entered. Enter zero (\$0.00) or actual charged amount.	R	2400	SV102	Titled Line Item Charge Amount in 837P.
24G	Days Or Units	Enter quantity. Value entered must be greater than or equal to zero. Blank is not acceptable. (Field allows up to 3 digits)	R	2400	SV104	Titled Service Unit Count in 837P.
24H	EPSDT Family	In Shaded area of field:	С	2300	CRC	-
	Plan	AV - Patient refused referral; S2 - Patient is currently under treatment for referred diagnostic or corrective health problems; NU - No referral given; or ST - Referral to another provider for diagnostic or corrective treatment.		2400	SV111 SV112	
		"Y" for Yes – if service relates to a pregnancy or family planning "N" for No – if service does not relate to pregnancy or family planning				
241	ID Qualifier	If the rendering provider does not have an NPI number, the qualifier indicating	R	2310B	REF(01)	Titled Reference

Field	Field	Instructions and Comments	Required or	Loop ID	Segment	Notes
#	Description	instructions and comments	Conditional*	Loop ib	Jeginent	litotes
1		what the number represents is reported in the qualifier field in 24I.				Identificatio n Qualifier ir 837P.
		G2 Provider Commercial Number				657F.
		If the rendering provider does have an NPI see field 24J below				XX required for NPI in
		If the Other ID number is the Health Plan ID number, enter G2.	- 1		NM108	NM109.
24J	Rendering Provider ID	The individual rendering the service is reported in 24J.	R	2310B	REF02	Change HealthCare will pass this
		Enter the Provider Health Plan legacy ID number in the shaded area of the field. Use Qualifier G2 for Provider Health Plan legacy ID.				ID on the claim when present.
		Enter the NPI number in the unshaded area of the field. Use qualifier			NM109	NPI
25	Federal Tax I.D. Number SSN/EIN	Physician or Supplier's Federal Tax ID numbers.	R	2010AA	REF01	EI Tax
i.	,				REF02	SY SSN
26	Patient's Account No.	The provider's billing account number.	R	2300	CLM01	Titled Patient Control Number in 837P.
27	Accept Assignment	Always indicate Yes . Refer to the back of the CMS 1500 (08-05) form for the section pertaining to Medicaid Payments.	R	2300	CLM07	Titled Assignment or Plan Participation Code in 837P.
28	Total Charge	Enter charges. A value must be entered. Enter zero (0.00) or actual charges (this includes capitated services. Blank is not acceptable.	R	2300	CLM02	May be \$0.

Field	Instructions and Comments	Required or	Loon ID	Segment	Notes
Description	mistractions and comments	Conditional*	Loop is	Jeginent	litotes
Amount Paid	Required when another carrier is the primary payer. Enter the payment received from the primary payer prior to invoicing the Plan. Medicaid programs are always the payers of last resort.	С	2300	AMT02	Patient Paid Payer Paid
Reserved for NUCC Use		Not Required			
Signature Of Physician Or Supplier Including Degrees Or Credentials / Date	Actual signature or Signature on File is required.	R	2300	CLM06	Titled Provider or Supplier Signature Indicator on 837P.
Name and Address of Facility Where Services Were Rendered (If other than Home or Office)	Required unless #33 is the same information. Enter the physical location. (P.O. Box #'s are not acceptable here)	R	2310C	NM103 N301 N401 N402 N403	
NPI number	Required unless Rendering Provider is an Atypical Provider and is not required to have an NPI number.	R	2310C	NM109	
Other ID#	Enter the Health Plan ID # (strongly recommended) Enter the G2 qualifier followed by the Health Plan ID # The NUCC defines the following qualifiers used in 5010A1: OB State License Number G2 Provider Commercial Number	Recommend ed	2310C	REF01 REF02	Titled Reference Identificatio n Qualifier and Laboratory or Facility secondary Identifier in 837P.
	Reserved for NUCC Use Signature Of Physician Or Supplier Including Degrees Or Credentials / Date Name and Address of Facility Where Services Were Rendered (If other than Home or Office) NPI number	Amount Paid Required when another carrier is the primary payer. Enter the payment received from the primary payer prior to invoicing the Plan. Medicaid programs are always the payers of last resort. Reserved for NUCC Use Signature Of Physician Or Supplier Including Degrees Or Credentials / Date Name and Address of Facility Where Services Were Rendered (If other than Home or Office) NPI number Required unless #33 is the same information. Enter the physical location. (P.O. Box #'s are not acceptable here) Required unless Rendering Provider is an Atypical Provider and is not required to have an NPI number. Other ID# Enter the Health Plan ID # (strongly recommended) Enter the G2 qualifier followed by the Health Plan ID # The NUCC defines the following qualifiers used in 5010A1: OB State License Number	Amount Paid Required when another carrier is the primary payer. Enter the payment received from the primary payer prior to invoicing the Plan. Medicaid programs are always the payers of last resort. Reserved for NUCC Use Signature Of Physician Or Supplier Including Degrees Or Credentials / Date Name and Address of Facility Where Services Were Rendered (If other than Home or Office) NPI number Required unless Rendering Provider is an Atypical Provider and is not required to have an NPI number. Other ID# Enter the Health Plan ID # (strongly recommended) Enter the G2 qualifier followed by the Health Plan ID # The NUCC defines the following qualifiers used in 5010A1: OB State License Number	Amount Paid Required when another carrier is the primary payer. Enter the payment received from the primary payer prior to invoicing the Plan. Medicaid programs are always the payers of last resort. Reserved for NUCC Use Signature Of Physician Or Supplier Including Degrees Or Credentials / Date Name and Address of Facility Where Services Were Rendered (If other than Home or Office) NPI number Required unless Rendering Provider is an Atypical Provider and is not required to have an NPI number. C 2300 Not Required R 2300 Reserved for NUCC Use R 2300 Required unless #33 is the same information. Enter the physical location. (P.O. Box #'s are not acceptable here) R 2310C C 2310C C 2310C Recommend ed R 2310C Recommend ed Recommend ed	Description Required when another carrier is the primary payer. Enter the payment received from the primary payer prior to invoicing the Plan. Medicaid programs are always the payers of last resort. Not Required

Field	Field	Instructions and Comments	Required or	Loop ID	Segment	Notes
#	Description		Conditional*			1
		Required when the Rendering Provider is an Atypical Provider and does not have an NPI number. Enter the two-digit qualifier identifying the non-NPI number followed by the ID number. Do not enter a space, hyphen, or other separator between the qualifier and number.				
33	Billing Provider Info & Ph. #	Required – Identifies the provider that is requesting to be paid for the services rendered and should always be completed. Enter physical location; P.O. Boxes are not acceptable	R	2010AA	NM103 NM104 NM105 NM107 N301 N401 N402 N403 PER04	
33a.	NPI number	Required unless Rendering Provider is an Atypical Provider and is not required to have an NPI number	R	2010AA	NM109	Titled Billing Provider Identifier in 837P.
33b.	Other ID# Enter the Health Plan ID # (strongly recommended) Enter the G2 qualifier followed by the Health Plan ID # The NUCC defines the following	C Recommend ed	2000A 2010AA	PRV03	Titled Provider Taxonomy Code in 837P.	
		qualifiers: G2 Provider Commercial Number ZZ Provider Taxonomy Required when the Rendering Provider is an Atypical Provider and does not have an NPI number. Enter the two-digit qualifier identifying the non-NPI number followed by the ID number. Do not enter a space, hyphen, or other separator between the qualifier and number.			REF02 where REF01 = G2	Titled Reference Identificatio n Qualifier and Billing Provider Additional Identifier in 837P.

Required Fields (UB-04 Claim Form):



UB-04 Claim Form							
Ì			Inpa tient , Bill Typ es 11X, 12X, 21X, 22X, 32X	Outpatient, Bill Types 13X, 23X, 33X 83X			
Field #	Field Description	Instructions and Comments	Req uire d or Con di- tion al*	Required or Conditional *	Loop	Segment	Notes
1	Unlabeled Field NUBC – Billing Provider Name, Address and Telephone Number	Service Location, no PO Boxes Left justified Line a: Enter the complete provider name. Line b: Enter the complete address Line c: City, State, and Zip code + 4 Line d: Enter the area code, telephone number.	R	R	2010 AA	NM1/85 N3 N4	
2	Unlabeled Field NUBC – Pay-to Name and Address	Enter Remit Address. No PO Boxes Enter the Facility Provider I.D. number. Left justified	R	R	2010 AB	NM1/87 N3 N4	
3a	Patient Control No.	Provider's patient account/control number	R	R	2300	CLM01	

UB-0 Claim Form	1						
Ì			Inpa tient , Bill Typ es 11X, 12X, 21X, 22X, 32X	Outpatient, Bill Types 13X, 23X, 33X 83X			
Field #	Field Description	Instructions and Comments	Req uire d or Con di- tion al*	Required or Conditional *	Loop	Segment	Notes
3b	Medical/Health Record Number	The number assigned to the patient's medical/health record by the provider	С	С	2300	REF02 where REF01 = EA	Medical Reference Number
4	Type Of Bill	Enter the appropriate three or four -digit code. 1st position is a leading zero – Do not include the leading zero on electronic claims. 2nd position indicates type of facility. 3rd position indicates type of care. 4th position indicates billing sequence.	R	R	2300		If Adjustment or Replacement or Void claim, include frequency code as the last digit. Include the frequency code by using bill type in loop 2300. Include the original claim number in loop 2300, segment REF01=F8 and REF02=the original claim number. No

UB-0							1
Claim Form							
Ì			Inpa tient , Bill Typ es 11X, 12X, 21X, 22X, 32X	Outpatient, Bill Types 13X, 23X, 33X 83X			
Field #	Field Description	Instructions and Comments	Req uire d or Con di- tion al*	Required or Conditional *	Loop	Segment	Notes
							dashes or spaces.
5	Fed. Tax No.	Enter the number assigned by the federal government for tax reporting purposes.	R	R	2010 AA	REF02 Where REF01 = EI	Pay to provider = Billing Prov use 2010AA Billing Provider Tax ID
6	Statement Covers Period From/Through	Enter dates for the full ranges of services being invoiced. MMDDYY	R	R	2300	DTP03 where DTP01 = 434	MMDDCCYY Statement Dates
7	Unlabeled Field	Not Used. Leave Blank.					
8a	Patient Identifier	Patient Health Plan ID is conditional if number is different from field 60	R	R	2010 BA 2010 CA	NM109 where NM101 = IL NM109 where NM101 = QC	Patient =Subscriber Use 2010BA Subscriber ID Patient is not =Subscriber, Use 2010CA

UB-0	1						
Claim							- 1
Form							
Ì			Inpa tient , Bill Typ es 11X, 12X, 21X, 22X, 32X	Outpatient, Bill Types 13X, 23X, 33X 83X			
Field #	Field Description	Instructions and Comments	Req uire d or Con di- tion al*	Required or Conditional *	Loop	Segment	Notes
							Patient ID
8b	Patient Name	Patient name is required. Last name, first name, and middle initial. Enter the patient name as it appears on the Health Plan ID card. Use a comma or space to separate the last and first names. Titles (Mr., Mrs., etc.) should not be reported in this field. Prefix: No space should be left after the prefix of a name e.g., McKendrick. Hyphenated names: Both names should be capitalized and separated by a hyphen (no space).	R	R	2010 BA 2010 CA	NM103,N M104,NM 107 where NM101=IL NM103,N M104,NM 107 where NM101 = QC	Patient =Subscriber Use 2010BA Subscriber Name Patient is not =Subscriber, Use 2010CA Patient Name

UB-0							1
Claim Form							
Ì			Inpa tient , Bill Typ es 11X, 12X, 21X, 22X, 32X	Outpatient, Bill Types 13X, 23X, 33X 83X			
Field #	Field Description	Instructions and Comments	Req uire d or Con di- tion al*	Required or Conditional *	Loop	Segment	Notes
		Suffix: A space should separate a last name and suffix. Newborns and Multiple Births: If submitting a claim for a newborn that does not have an identification number, enter "Baby Girl" or "Baby Boy" and last name.					
9а-е	Patient Address	The mailing address of the patient 9a. Street Address 9b. City 9c. State 9d. ZIP Code + 4 9e. Country Code (report if other than USA)	R	R	2010 BA 2010 CA	N301, N302 N401, 02, 03, 04 N301, N302 N401, 02, 03, 04	Patient =Subscriber, Use 2010BA Subscriber Address Patient is not =Subscriber, Use 2010CA Patient Address

UB-0 Claim Form	1						
Ì			Inpa tient , Bill Typ es 11X, 12X, 21X, 22X, 32X	Outpatient, Bill Types 13X, 23X, 33X 83X			
Field #	Field Description	Instructions and Comments	Req uire d or Con di- tion al*	Required or Conditional *	Loop	Segment	Notes
10	Patient Birth Date	The date of birth of the patient Right-justified; MMDDYYYY	R	R	2010 BA 2010 CA	DMG02 DMG02	Subscriber Demographic Info
11	Patient Sex	The sex of the patient recorded at admission, outpatient service, or start of care. M for male, F for female or U for unknown.	R	R	2010 BA 2010 CA	DMG03 DMG03	Subscriber Demographic Info
12	Admission Date	The start date for this episode of care. For inpatient services, this is the date of admission. Right-justified	R	R	2300	DTP03 where DTP01=43 5	Required on inpatient.
13	Admission Hour	The code referring to the hour during which the patient was admitted for inpatient or outpatient care. Left Justified	R for bill type s othe r	R	2300	DTP03 where DTP01=43 5	Required on inpatient. Admission date/HR

	-						
UB-0 Claim Form	n						
Ì			Inpa tient , Bill Typ es 11X, 12X, 21X, 22X, 32X	Outpatient, Bill Types 13X, 23X, 33X 83X			
Field #	Field Description	Instructions and Comments	Req uire d or Con di- tion al*	Required or Conditional *	Loop	Segment	Notes
			than 21X.				
14	Admission Type	A code indicating the priority of this admission/visit.	R	R	2300	CL101	Institutional Claim Code
15	Point of Origin for Admission or Visit	A code indicating the source of the referral for this admission or visit.	R	R	2300	CL102	Institutional Claim Code
16	Discharge Hour	Valid national NUBC Code indicating the discharge hour of the patient from inpatient care.	R	R	2300	DTP03 where DTP01=09	
17	Patient Discharge Status	A code indicating the disposition or discharge status of the patient at the end service for the period covered on this bill, as reported in Field 6.	R	R	2300	CL103	Institutional Claim Code

UB-04 Claim								
Form								
Ì			Inpa tient , Bill Typ es 11X, 12X, 21X, 22X, 32X	Outpatient, Bill Types 13X, 23X, 33X 83X				
Field #	Field Description	Instructions and Comments	Req uire d or Con di- tion al*	Required or Conditional *		Segment	Notes	
18 - 28	Condition Codes The following is unique to Medicare eligible Nursing Facilities. Condition codes should be billed when Medicare Part A does not cover Nursing Facility Services	When submitting claims for services not covered by Medicare and the resident is eligible for Medicare Part A, the following instructions should be followed: Condition codes: Enter condition code X2 or X4 when one of the following criteria is applicable to the nursing facility service for which you are billing: There was no 3-day prior hospital stay The resident was not transferred within 30 days of a hospital discharge The resident's 100 benefit days are exhausted	С	С	2300	HIXX-2	HIXX-1=BG Condition info	

UB-04 Claim Form							
Ì			Inpa tient , Bill Typ es 11X, 12X, 21X, 22X, 32X	Outpatient, Bill Types 13X, 23X, 33X 83X			
Field #	Field Description	Instructions and Comments	Req uire d or Con di- tion al*	Required or Conditional *	Loop	Segment	Notes
	Applicable Condition Codes: X2 – Medicare EOMB on File X4 – Medicare Denial on File	 There was no 60-day break in daily skilled care Medical Necessity Requirements are not met Daily skilled care requirements are not met All other fields must be completed as per the appropriate billing guide 					
29	Accident State	The accident state field contains the two-digit state abbreviation where the accident occurred. Required when applicable.	С	С	2300	REF02 Where REF01 = LU	
30	Unlabeled Field	Leave Blank					Reserved for future use

UB-0							
Form							
Ì			Inpa tient , Bill Typ es 11X, 12X, 21X, 22X, 32X	Outpatient, Bill Types 13X, 23X, 33X 83X			
Field #	Field Description	Instructions and Comments	Req uire d or Con di- tion al*	Required or Conditional *	Loop	Segment	Notes
31a,b - 34a,b	Occurrence Codes and Dates	Enter the appropriate occurrence code and date. Code must be 01 – 69, or A0-A9 or B1. Dates must be in YYYYMMDD format. Required when applicable.	С	С	2300	HIXX-2	HIXX-1 = BH
35a,b - 36a,b	Occurrence Span Codes And Dates	A code and the related dates that identify an event that relates to the payment of the claim. Code must be 70 – 99 or M0-Z9. Dates must be in MMDDYY format. Required when applicable.	С	С	2300	HIXX-2	HIXX-1 = BI
37a,b	EPSDT Referral Code	Required when applicable. Enter the applicable 2- character EPSDT Referral Code for referrals made or needed as a result of the screen.	С	С	2300	К3	NTE 01 position – input "ADD" Upper case/capital format). NTE 02 position – first six character input

UB-0 Clain Form	1		Inpa	Outpatient,			
ĺ			tient , Bill Typ es 11X, 12X, 21X, 22X, 32X	Bill Types 13X, 23X, 33X 83X			
Field #	Field Description	Instructions and Comments	Req uire d or Con di- tion al*	Required or Conditional *	Loop	Segment	Notes
		YD – Dental *(Required for Age 3 and Above) YO – Other YV – Vision YH – Hearing YB – Behavioral YM – medical	ССССС	C C C C			"EPSDT=" (upper case/capital format where the sixth character will the = sign. Input applicable referral directly after "=" For multiple code entries: Use "_" (underscore) to separate as follows: NTE*ADD*EPSD T=YD_YM_YO~ Use K3 with HIPAA Compliant codes.

UB-0	4						
Clain							- 1
Form							1
Ì			Inpa tient , Bill Typ es 11X, 12X, 21X, 22X, 32X	Outpatient, Bill Types 13X, 23X, 33X 83X			
Field #	Field Description	Instructions and Comments	Req uire d or Con di- tion al*	Required or Conditional *	Loop	Segment	Notes
38	Responsible Party Name and Address	The name and address of the party responsible for the bill.	С	С			Not required Not mapped 837I
39a,b, c,d – 41a,b, c,d	Value Codes and Amounts	A code structure to relate amounts or values to identify data elements necessary to process this claim as qualified by the payer organization. Value Codes and amounts. If more than one value code applies, list in alphanumeric order. Required when applicable. Note: If value code is populated then value amount must also be populated and vice versa. Please see NUCC Specifications Manual Instructions for value codes and descriptions. Documenting covered and non-covered days: Value	С	С	2300	HIXX-2 HIXX-5	HIXX-1 = BE

UB-0 Claim Form	1						
Ì			Inpa tient , Bill Typ es 11X, 12X, 21X, 22X, 32X	Outpatient, Bill Types 13X, 23X, 33X 83X			
Field #	Field Description	Instructions and Comments	Req uire d or Con di- tion al*	Required or Conditional *	Loop	Segment	Notes
		Code 81 – non-covered days; 82 to report coinsurance days; 83-Lifetime reserve days. Code in the code portion and the Number of Days in the "Dollar" portion of the "Amount" section. Enter "00" in the "Cents" field.					
42	Rev. Cd.	Codes that identify specific accommodation, ancillary service or unique billing calculations or arrangements. Hospital: Enter the rev code that corresponds to the rev description in field 43. Refer to NUBC for valid rev codes. The last entry on the claim detail lines should be 0001 for total charges.	R	R	2400	SV201	Revenue Code

UB-0 Clain Form	n						
Ì			Inpa tient , Bill Typ es 11X, 12X, 21X, 22X, 32X	Outpatient, Bill Types 13X, 23X, 33X 83X			
Field #	Field Description	Instructions and Comments	Req uire d or Con di- tion al*	Required or Conditional *	Loop	Segment	Notes
		PPED: use the rev code that appears on the approved prior authorization letter for covered services. LTC state facility: use rev code 0100 for room and board, plus ancillary LTC non-state/assisted living: use rev code 0101 for room and board, without ancillary. Use appropriate rev code for covered ancillary service. Leave of Absence codes: LTC – state and non-state facilities: use LOA rev codes 0183, 0185 and 0189 as appropriate. Assisted Living Facilities: use only 0189 as a LOA code, no payment is made					

UB-0 Claim Form	ı						
Ì			Inpa tient , Bill Typ es 11X, 12X, 21X, 22X, 32X	Outpatient, Bill Types 13X, 23X, 33X 83X			
Field #	Field Description	Instructions and Comments	Req uire d or Con di- tion al*	Required or Conditional *	Loop	Segment	Notes
		for days billed with rev code 0189. Use for any days when patient is out of the facility for the entire day.					
43	Revenue Description	The standard abbreviated description of the related revenue code categories included on this bill. See NUBC instructions for Field 42 for description of each revenue code category. Use this field to enter NDC information. Refer to supplemental information section.	R	R	N/A	N/A	Not mapped 837I
44	HCPCS/Accom modation Rates/HIPPS Rate Codes	The Healthcare Common Procedure Coding system (HCPCS) applicable to ancillary service and outpatient bills.	R	R	2400	SV202-2	SV202-1=HC/HP

UB-0 Claim Form	1						
Ì			Inpa tient , Bill Typ es 11X, 12X, 21X, 22X, 32X	Outpatient, Bill Types 13X, 23X, 33X 83X			
Field #	Field Description	Instructions and Comments	Req uire d or Con di- tion al*	Required or Conditional *	Loop	Segment	Notes
		2. The accommodation rate for inpatient bills. 3. Health Insurance Prospective Payment System (HIPPS) rate codes represent specific sets of patient characteristics (or casemix groups) on which payment determinations are made under several prospective payment systems. Enter the applicable rate, HCPCS or HIPPS code and modifier based on the Bill Type of Inpatient or Outpatient. HCPCS are required for all Outpatient Claims. (Note: NDC numbers are required for all administered or supplied drugs.)					

UB-0	4						-
Claim Form							
Ì			Inpa tient , Bill Typ es 11X, 12X, 21X, 22X, 32X	Outpatient, Bill Types 13X, 23X, 33X 83X			
Field #	Field Description	Instructions and Comments	Req uire d or Con di- tion al*	Required or Conditional *	Loop	Segment	Notes
45	Serv. Date	Report line item dates of service for each revenue code or HCPCS/HIPPS code. Multiple-day service codes require an RR modifier.	R	R	2400	DTP03 where DTP01=47 2	Date of Service
46	Serv. Units	Report units of service. A quantitative measure of services rendered by revenue category to or for the patient to include items such as number of accommodation days, miles, pints of blood, renal dialysis treatments, etc. Note: for drugs, service units must be consistent with the NDC code and its unit of measure. NDC unit of measure must be a valid HIPAA UOM code or claim may be rejected.	R	R	2400	SV205	Service Units

UB-0 Clain Form	1						
Ì			Inpa tient , Bill Typ es 11X, 12X, 21X, 22X, 32X	Outpatient, Bill Types 13X, 23X, 33X 83X			
Field #	Field Description	Instructions and Comments	Req uire d or Con di- tion al*	Required or Conditional *	Loop	Segment	Notes
47	Total Charges	Total charges for the primary payer pertaining to the related revenue code for the current billing period as entered in the statement covers period. Total Charges includes both covered and noncovered charges. Report grand total of submitted charges. Enter a zero (\$0.00) or actual charged amount.	R	R	2300	SV203	Total Charges
48	Non-Covered Charges	To reflect the non-covered charges for the destination payer as it pertains to the related revenue code. Required when Medicare is Primary.	С	С	2400	SV207	Non-Covered Charges
49	Unlabeled Field		Not requ ired	Not required			

UB-0 Claim Form	1						
			Inpa tient , Bill Typ es 11X, 12X, 21X, 22X, 32X	Outpatient, Bill Types 13X, 23X, 33X 83X			
Field #	Field Description	Instructions and Comments	Req uire d or Con di- tion al*	Required or Conditional *	Loop	Segment	Notes
50	Payer	Enter the name for each Payer being invoiced. When the patient has other coverage, list the payers as indicated below. Line A refers to the primary payer; B, secondary; and C, tertiary.	R	R	2000 B 2010 BA	SBR NM103 where NM101=P R	Subscriber Information Payer Name
					2320	SBR	Other Subscriber Information
					2330 B	NM103 where NM101=P R	Other Payer Name
51	Health Plan Identification Number	The number used by the health plan to identify	R	R	2330 B	NM109 where	Payer ID

UB-0 Clain							
Form			Inpa tient , Bill Typ es 11X, 12X, 21X, 22X, 32X	Outpatient, Bill Types 13X, 23X, 33X 83X			
Field #	Field Description	Instructions and Comments	Req uire d or Con di- tion al*	Required or Conditional *	Loop	Segment	Notes
		itself. ACDC's Payer ID is #77002				NM101=P R	
52	Rel. Info	Release of Information Certification Indicator. This field is required on Paper and Electronic Invoices. Line A refers to the primary payer; B, secondary; and C, tertiary. It is expected that the provider have all necessary release information on file. It is expected that all released invoices contain "Y"	R	R	2300	CLM09	Release of Information code
53	Asg. Ben.	Valid entries are "Y" (yes) and "N" (no). The A, B, C indicators refer to the information in Field 50. Line A refers to the primary payer; Line B refers to the secondary;	R	R	2300	CLM08	Benefits Assignment Certification Indicator

UB-0 Clain	1						
Form			Inpa tient , Bill Typ es 11X, 12X, 21X, 22X, 32X	Outpatient, Bill Types 13X, 23X, 33X 83X			
Field #	Field Description	Instructions and Comments	Req uire d or Con di- tion al*	Required or Conditional *	Loop	Segment	Notes
		and Line C refers to the tertiary.					
54	Prior Payments	The A, B, C indicators refer to the information in Field 50. The A, B, C indicators refer to the information in Field 50. Line A refers to the primary payer; Line B refers to the secondary; and Line C refers to the tertiary.	С	С	2320	AMT02 where AMT01=D	Prior Payment Amounts
55	Est. Amount Due	Enter the estimated amount due (the difference between "Total Charges" and any deductions such as other coverage) up to two decimal places.	С	С	2300	AMT02 where AMT01 =EAF	Payment Estimated Amount Due
56	National Provider Identifier – Billing Provider	The unique identification number assigned to the provider submitting the bill; NPI is the national provider identifier. Required if the health care	R	R	2010 AA	NM109 where NM101 = 85	NPI

UB-04 Claim Form							
Ì			Inpa tient , Bill Typ es 11X, 12X, 21X, 22X, 32X	Outpatient, Bill Types 13X, 23X, 33X 83X			
Field #	Field Description	Instructions and Comments provider is a Covered	Req uire d or Con di- tion al*	Required or Conditional *	Loop	Segment	Notes
		Entity as defined in HIPAA Regulations.					
57 A,B,C	Other (Billing) Provider Identifier	A unique identification number assigned to the provider submitting the bill by the health plan. Required for providers not submitting NPI in field 56. Use this field to report other provider identifiers as assigned by the health plan listed in Field 50 A, B and C. Use Modifier G2 if using health plan legacy ID	С	С	2010 AA 2010 BB	REF02 where REF01 = EI REF02 where REF01 = G2 REF02 where REF01 = 2U	Tax ID Only sent if need to determine the Plan ID Legacy ID
58	Insured's Name	Information refers to the payers listed in field 50. In most cases this will be the patient name. When other coverage is	R	R	2010 BA	NM103,N M104,NM 105 where NM101 = IL	Use 2010BA is insured is subscriber

UB-0 Claim Form	1						
Ì			Inpa tient , Bill Typ es 11X, 12X, 21X, 22X, 32X	Outpatient, Bill Types 13X, 23X, 33X 83X			
Field #	Field Description	Instructions and Comments	Req uire d or Con di- tion al*	Required or Conditional *	Loop	Segment	Notes
		available, the insured is indicated here.			2330 A	NM103,N M104,NM 105 where NM101 = IL	Other Insured Name
59	P. Rel	Enter the patient's relationship to insured. For Medicaid programs the patient is the insured. Code 01: Patient is Insured Code 18: Self	R	R	2000 B	SBR02	Individual Relationship code
60	Insured's Unique Identifier	Enter the patient's Health Plan ID on the appropriate line, exactly as it appears on the patient's ID card on line B or C. Line A refers to the primary payer; B, secondary; and C, tertiary.	R	R	2010 BA	NM109 where NM101= IL REF02 where REF01 = SY	Insured's Unique ID

UB-0 Claim Form	1						
			Inpa tient , Bill Typ es 11X, 12X, 21X, 22X, 32X	Outpatient, Bill Types 13X, 23X, 33X 83X			
Field #	Field Description	Instructions and Comments	Req uire d or Con di- tion al*	Required or Conditional *	Loop	Segment	Notes
61	Group Name	Use this field only when a patient has other insurance and group coverage applies. Do not use this field for individual coverage. Line A refers to the primary payer; B, secondary; and C, tertiary.	С	С	2000 B	SBR04	Subscriber Group Name
62	Insurance Group No.	Use this field only when a patient has other insurance and group coverage applies. Do not use this field for individual coverage. Line A refers to the primary payer; B, secondary; and C, tertiary.	С	С	2000 B	SBR03	Subscriber Group or Policy Number
63	Treatment Authorization Codes	Enter the Health Plan referral or authorization number. Line A refers to the primary payer; B, secondary; and C, tertiary.	R	R	2300	REF02 where REF01 = G1	Prior Authorization Number

UB-0	1						
Clain Form	1						
Ì			Inpa tient , Bill Typ es 11X, 12X, 21X, 22X, 32X	Outpatient, Bill Types 13X, 23X, 33X 83X			
Field #	Field Description	Instructions and Comments	Req uire d or Con di- tion al*	Required or Conditional *	Loop	Segment	Notes
64	DCN	Document Control Number. New field. The control number assigned to the original bill by the health plan or the health plan's fiscal agent as part of their internal control. Previously, field 64 contained the Employment Status Code. The ESC field has been eliminated. Note: Resubmitted claims must contain the original claim ID	С	С	2320	REF02 where REF01 = F8	Original Claim Number
65	Employer Name	The name of the employer that provides health care coverage for the insured individual identified in field 58. Required when the employer of the insured is known to potentially be involved in paying this claim. Line A	С	С	2320	SBR04	

UB-0 Claim Form							
Ì			Inpa tient , Bill Typ es 11X, 12X, 21X, 22X, 32X	Outpatient, Bill Types 13X, 23X, 33X 83X			
Field #	Field Description	Instructions and Comments	Req uire d or Con di- tion al*	Required or Conditional *	Loop	Segment	Notes
		refers to the primary payer; B, secondary; and C, tertiary.					
66	Diagnosis and Procedure Code Qualifier (ICD Version Indicator)	The qualifier that denotes the version of International Classification of Diseases (ICD) reported. Note: Claims with invalid codes will be denied for payment.	R	Not Required	2300	Determine d by the qualifier submitted on the claim	Not Required
67	Prin. Diag. Cd. and Present on Admission (POA) Indicator	The appropriate ICD codes corresponding to all conditions that coexist at the time of service, that develop subsequently, or that affect the treatment received and/or the length of stay. Exclude diagnoses that relate to an earlier episode which have no bearing on the current hospital service.	R	R	2300	HIXX-2 HIXX-9 Where HI01-1 = BK or ABK	Principal Diagnosis POA

UB-04 Claim Form							
Ì			Inpa tient , Bill Typ es 11X, 12X, 21X, 22X, 32X	Outpatient, Bill Types 13X, 23X, 33X 83X			
Field #	Field Description	Instructions and Comments	Req uire d or Con di- tion al*	Required or Conditional *	Loop	Segment	Notes
67 A - Q	Other Diagnosis Codes	The appropriate ICD codes corresponding to all conditions that coexist at the time of service, that develop subsequently, or that affect the treatment received and/or the length of stay. Exclude diagnoses that relate to an earlier episode which have no bearing on the current hospital service.	С	С	2300	HIXX-2 HIXX-9 Where HI01-1 = BF or ABF	Other Diagnosis Information
69	Unlabeled Field Admitting Diagnosis Code	The appropriate ICD code describing the patient's diagnosis at the time of admission as stated by the physician. Required for inpatient and outpatient	R	R	2300	HI01-2 Where HI01-1=BJ or ABJ	Admitting diagnosis

UB-0	4						-
Claim Form							
			Inpa tient , Bill Typ es 11X, 12X, 21X, 22X, 32X	Outpatient, Bill Types 13X, 23X, 33X 83X			
Field #	Field Description	Instructions and Comments	Req uire d or Con di- tion al*	Required or Conditional *	Loop	Segment	Notes
70	Patient's Reason for Visit	The appropriate ICD code(s) describing the patient's reason for visit at the time of outpatient registration. Required for all outpatient visits. Up to three ICD codes may be entered in fields A, B and C.	С	R	2300	HIXX-2 HI01-1=PR or APR Where XX = 01,02,03	Patient Reason for visit
71	Prospective Payment System (PPS) Code	The PPS code assigned to the claim to identify the DRG based on the grouper software called for under contract with the primary payer. Required when the Health Plan/ Provider contract requires this information. Up to 4 digits.	С	С	2300	HI01-2 Where HI01-1 = DR	DIAGNOSIS Related Group (DRG) Information
72a-c	External Cause of Injury (ECI) Code	The appropriate ICD code(s) pertaining to external cause of injuries, poisoning, or adverse effect. External Cause of	С	С	2300	HIXX-2	External Cause of Injury

LIB O	Λ						
UB-04 Claim Form							
Ì			Inpa tient , Bill Typ es 11X, 12X, 21X, 22X, 32X	Outpatient, Bill Types 13X, 23X, 33X 83X			
Field #	Field Description	Instructions and Comments	Req uire d or Con di- tion al*	Required or Conditional *	Loop	Segment	Notes
		Injury "E" diagnosis codes should not be billed as primary and/or admitting diagnosis. Required if applicable.				Where HIXX-1 = BN or ABN	
73	Principal Procedure code and Date	The appropriate ICD code that identifies the principal procedure performed at the claim level during the period covered by this bill and the corresponding date. Inpatient facility – Surgical procedure code is required if the operating room was used. Outpatient facility or Ambulatory Surgical Center – CPT, HCPCS or ICD code	С	С	2300	HI01-2 HI01-4 Where HI01-1 = BR or BBR	

UB-0 Claim Form	1						
Ì			Inpa tient , Bill Typ es 11X, 12X, 21X, 22X, 32X	Outpatient, Bill Types 13X, 23X, 33X 83X			
Field #	Field Description	Instructions and Comments	Req uire d or Con di- tion al*	Required or Conditional *	Loop	Segment	Notes
		is required when a surgical procedure is performed.	R	R			
74а-е	Other Procedure Codes and Dates	The appropriate ICD codes identifying all significant procedures other than the principal procedure and the dates (identified by code) on which the procedures were performed.	С	С	2300	HIXX-2 Where HI01-1 = BQ or BBQ	Other Procedure Information
		Inpatient facility – Surgical procedure code is required when a surgical procedure is performed. Outpatient facility or Ambulatory Surgical Center – CPT, HCPCS or ICD code is required when a surgical procedure is performed.	С				

						- 1
		Inpa tient , Bill Typ es 11X, 12X, 21X, 22X, 32X	Outpatient, Bill Types 13X, 23X, 33X 83X			
Field Description	Instructions and Comments	Req uire d or Con di- tion al*	Required or Conditional *	Loop	Segment	Notes
			С			
Unlabeled Field						
Attending Provider Name and Identifiers NPI#/Qualifier/ Other ID#	treatment in the upper line, and their name in the lower line, last name first. If the attending physician has another unique ID#, enter the appropriate descriptive two-digit qualifier followed by the other ID#. Enter the last name and first name of the Attending Physician. Note: If a qualifier is	R	R	2310 A 2310 A 2310 A 2301 A	NM103,N M104,NM 107, NM109 where NM101 = 71 REF02 Where REF01 = G2	REF01/0B/1G/L U/G2 (Do not send the Provider's Plan ID)
	Field Description Unlabeled Field Attending Provider Name and Identifiers NPI#/Qualifier/	Field Description Unlabeled Field Attending Provider Name and Identifiers NPI#/Qualifier/ Other ID# Enter the NPI of the physician who has primary responsibility for the patient's medical care or treatment in the upper line, and their name in the lower line, last name first. If the attending physician has another unique ID#, enter the appropriate descriptive two-digit qualifier followed by the other ID#. Enter the last name and first name of the Attending Physician.	Field Description Instructions and Comments Require d or Con dition al* Attending Provider Name and Identifiers NPI#/Qualifier/Other ID# Enter the NPI of the physician who has primary responsibility for the patient's medical care or treatment in the upper line, and their name in the lower line, last name first. If the attending physician has another unique ID#, enter the appropriate descriptive two-digit qualifier followed by the other ID#. Enter the last name and first name of the Attending Physician. Note: If a qualifier is	Field Description Field Comments Inpa tient Bill Types 13x, 23x, 11x, 12x, 21x, 22x, 32x Field Description Comments Field Comments Instructions and Req uire do rondition al* Comments Required or Conditional do rondition al* C C Unlabeled Field Attending Provider Name and Identifiers NPI#/Qualifier/ Other ID# Enter the NPI of the physician who has primary responsibility for the patient's medical care or treatment in the upper line, and their name in the lower line, last name first. If the attending physician has another unique ID#, enter the appropriate descriptive two-digit qualifier followed by the other ID#. Enter the last name and first name of the Attending Physician. Note: If a qualifier is	Field Description Inpa tient pall Types 13X, 23X, Types 11X, 12X, 21X, 21X, 22X, 32X Field Comments Instructions and Comments Req uire dor Conditional dor Conditional al* C Unlabeled Field Attending Provider Name and Identifiers NPI#/Qualifier/Other ID# Inpa tient to Bill Types 13X, 23X, 33X 83X Types 11X, 12X, 21X, 22X, 32X C C Unlabeled Field Attending Provider Name in the physician who has primary responsibility for the patient's medical care or treatment in the upper line, and their name in the lower line, last name first. If the attending physician has another unique ID#, enter the appropriate descriptive two-digit qualifier followed by the other ID#. Enter the last name and first name of the Attending Physician. Note: If a qualifier is	Inpa tient Bill Types 13X, 23X, Type 13X, 23X, 11X, 12X, 21X, 22X, 32X

UB-0							
Clain							- 1
Form							- 4
-			Inpa	Outpatient,			
				Bill Types			
			, Bill	13X, 23X,			
			Тур	33X 83X			
			es 11X,				
			12X,				
			21X,				
			22X,				
			32X				
						6	
Field #	Field Description	Instructions and Comments	Req uire	Required or Conditional	Loop	Segment	Notes
#	Description	Comments	d or	*			
			Con				
			di-				
			tion				
			al*				
		must be present, and if a					
		secondary ID is present,					
		then a qualifier must be					
		present. Otherwise, the					
		claim will reject.					
		-			00.5		
77	Operating	Enter the NPI of the	С	С	2310	NM103,N	
	and Identifiers	physician who performed surgery on the patient in			В	M104,NM 107,NM10	
	_	the upper line, and their				9 where	
	NPI#/Qualifier/	name in the lower line,				NM101 =	
	Other ID#	last name first. If the			2310	7172	
		operating physician has			В		
		another unique ID#, enter					
		the appropriate					

UB-0							=1
Form							
Ì			Inpa tient , Bill Typ es 11X, 12X, 21X, 22X, 32X	Outpatient, Bill Types 13X, 23X, 33X 83X			
Field #	Field Description	Instructions and Comments	Req uire d or Con di- tion al*	Required or Conditional *	Loop	Segment	Notes
		descriptive two-digit qualifier followed by the other ID#. Enter the last name and first name of the Attending Physician. Required when a surgical procedure code is listed.	R	R	2310 B 2310 B	REF02 Where REF01 = G2	
78 – 79	Other Provider (Individual) Names and Identifiers – NPI#/Qualifier/ Other ID#	Enter the NPI# of any physician, other than the attending physician, who has responsibility for the patient's medical care or treatment in the upper line, and their name in the lower line, last name first. If the other physician has	R	R	2310 C 2310 C	NM103,N M104,NM 107,NM10 9 where NM101 = 71ZZ	

UB-04 Claim							
Form			Inpa tient , Bill Typ es 11X, 12X, 21X, 22X, 32X	Outpatient, Bill Types 13X, 23X, 33X 83X			
Field #	Field Description	Instructions and Comments	Req uire d or Con di- tion al*	Required or Conditional *	Loop	Segment	Notes
		another unique ID#, enter the appropriate descriptive two-digit qualifier followed by the other ID#			2310 C 2310 C	REF02 Where REF01 = G2	
80	Remarks Field	Area to capture additional information necessary to adjudicate the claim. Claim Attachment Report Type codes in 8371 defines the following qualifiers: 03 - Itemized Bill; M1 - Medical Records for HAC review; 04 - Single Case Agreement (SCA)/ LOA; 05 - Advanced Beneficiary Notice (ABN); CK - Consent Form; 06 - Manufacturer Suggested Retail Price / Invoice; 07 - Electric Breast Pump Request Form; 08 - CME Checklist consent forms (Child Medical Eval); EB - EOBs – for 275 attachments should only be used for non-covered or exhausted happefit letters. CT. Coeffication of the		С	2300	NTE02 Where NTE01=AD D	
81CC, a-d	Code-Code Field	benefit letter; CT - Certification of the Decision to Terminate Pregnancy; AM - Ambulance Trip Notes/ Run Sheet To report additional codes C related to Form Locator (overflow) or to report externally maintained codes approved by the		С	2000 A	PRV01 PRV03	

UB-0 Clain Form	n						
			Inpa tient , Bill Typ es 11X, 12X, 21X, 22X, 32X	Outpatient, Bill Types 13X, 23X, 33X 83X			
Field #	Field Description	Instructions and Comments	Req uire d or Con di- tion al*	Required or Conditional *	Loop	Segment	Notes
		NUBC for inclusion in the institutional data set.					

<u>Special Instructions and Examples for CMS 1500, UB-04 and EDI Claim Submissions</u> I. Supplemental Information

A. CMS 1500 Paper Claims – Field 24:

Important Note: All unspecified Procedure or HCPCS codes require a narrative description be reported in the shaded portion of field 24. The shaded area of lines 1 through 6 allow for the entry of 61 characters from the beginning of 24A to the end of 24G.

The following are types of supplemental information that can be entered in the shaded lines of Item Number 24 (or 2410/LIN and CTP segments when submitting via 837):

- Anesthesia duration in hours and/or minutes with start and end times
- Narrative description of unspecified codes
- National Drug Codes (NDC) for drugs
- Vendor Product Number Health Industry Business Communications Council (HIBCC)
- Product Number Health Care Uniform Code Council Global Trade Item Number (GTIN) formerly Universal Product Code (UPC) for products
- Contract rate

The following qualifiers are to be used when reporting these services.

Qualifiers	Service
7	Anesthesia information
ZZ	Narrative description of unspecified code (all miscellaneous fields require this section be reported)
N4	National Drug Codes
VP	Vendor Product Number Health Industry Business Communications Council (HIBCC)
OZ	Product Number Health Care Uniform Code Council – Global Trade Item Number (GTIN)
CTR	Contract rate

To enter supplemental information, begin at 24A by entering the qualifier and then the information. Do not enter a space between the qualifier and the number/code/information. Do not enter hyphens or spaces within the number/code.

More than one supplemental item can be reported in the shaded lines of Item Number 24. Enter the first qualifier and number/code/information at 24A. After the first item, enter three blank spaces and then the next qualifier and number/code/information.

B. EDI - Field 24D (Professional)

Details pertaining to EPSDT, Anesthesia Minutes, and corrected claims may be sent in Notes (NTE).

- Details sent in NTE that will be included in claim processing:
- Please include L1, L2, etc. to show line numbers related to the details. Please include these letters AFTER those specified below:

- EPSDT claims need to begin with the letters EPSDT followed by the specific code as per DHS instructions
- Anesthesia Minutes need to begin with the letters ANES followed by the specific times
- o Corrected claims need to begin with the letters RPC followed by the details of the original claim (as per contract instructions)
- DME Claims requiring specific instructions should begin with DME followed by specific details

C. EDI - Field 33b (Professional)

Field 33b – Other ID# - Professional: 2310B loop, REF01=G2, REF02+ Plan's Provider Network Number. Less than 13 Digits Alphanumeric. Field is required. **Note:** do not send the provider on the 2400 loop. This loop is not used in determining the provider ID on the claims

D. EDI - Field 45 and 51 (Institutional)

Field 45 – Service Date must not be earlier than the claim statement date.

Service Line Loop 2400, DTP*472

Claim statement date Loop 2300, DTP*434

Field 51 – Health Plan ID – the number used by the health plan to identify itself. Note: AmeriHealth Caritas DC EDI Payer ID#: 77002.


D. EDI – Reporting DME

DME Claims requiring specific instructions should begin with DME followed by specific details. Example: NTE*ADD*DME AEROSOL MASK, USED W/DME NEBULIZER

- E. Reporting NDC on CMS-1500 and UB-04 and EDI
- 1. NDC on CMS 1500
- NDC must be entered in the shaded sections of item 24A through 24G.
- Do not submit any other information on the line with the NDC; drug name and drug strength should not be included on the line with the NDC.
- To enter NDC information, begin at 24A by entering the qualifier N4 and then the 11 digit NDC information.
 - o Do not enter a space between the qualifier and the 11 digit NDC number.
 - o Enter the 11 digit NDC number in the 5-4-2 format (no hyphens).
- Enter the NDC quantity unit qualifier
 - o F2 International Unit
 - o GR Gram
 - o ML Milliliter
 - o UN Unit
- Enter the NDC quantity
 - o Do not use a space between the NDC quantity unit qualifier and the NDC quantity

o Note: The NDC quantity is frequently different than the HCPC code quantity

Example of entering the identifier N4 and the NDC number on the CMS 1500 claim form:



2. NDC on UB-04

- NDC must be entered in Form Locator 43 in the Revenue Description Field.
- Do not submit any other information on the line with the NDC; drug name and drug strength should not be included on the line with the NDC.
- Report the N4 qualifier in the first two (2) positions, left-justified.
 - o Do not enter spaces
 - o Enter the 11 character NDC number in the 5-4-2 format (no hyphens).

Immediately following the last digit of the NDC (no delimiter), enter the Unit of Measurement Qualifier.

- o F2 International Unit
- o GR Gram
- o ML Milliliter
- o UN Unit
- o ME Milligram
- Immediately following the Unit of Measure Qualifier, enter the unit quantity with a floating decimal for fractional units limited to 3 digits (to the right of the decimal).
 - o Any unused spaces for the quantity are left blank.

Note that the decision to make all data elements left-justified was made to accommodate the largest quantity possible. The description field on the UB-04 is 24 characters in length. An example of the methodology is illustrated below.

N	4	1	2	3	4	5	6	7	8	9	0	1	U	N	1	2	4	5	5	6	7	
					l							l										

3. NDC via EDI

The NDC is used to report prescribed drugs and biologics as required by government regulation.

EDI claims with NDC info must be reported in the LIN segment of Loop ID-2410. This segment is used to specify billing/reporting for drugs provided that may be part of the service(s) described in SV1. Please consult your EDI vendor if not submitting in X12 format for details on where to submit the NDC number to meet this specification.

When LIN02 equals N4, LIN03 contains the NDC number. This number should be 11 digits sent in the 5-4-2 format with no hyphens. Submit one occurrence of the LIN segment per claim line. Claims requiring multiple NDC's sent at claim line level should be submitted using CMS-1500 or UB-04 paper claim.

When submitting NDC in the LIN segment, the CTP segment is required. This segment is to be submitted with the Unit of Measure and the Quantity.

When submitting this segment, CTP03, Pricing; CTP04, Quantity; and CTP05, Unit of Measure are required.

II. Provider Preventable Conditions Payment Policy and Instructions for Submission of POA Indicators for Primary and Secondary Diagnoses

The Plan payment policy with respect to Provider Preventable Conditions (PPC) complies with the Patient Protection and Affordable Care Act of 2010 (ACA). The ACA defines PPCs to include two distinct categories: Health Care Acquired Conditions; and Other Provider-Preventable Conditions. It is the Plan's policy to deny payment for PPCs.

Health Care Acquired Conditions (HCAC) apply to Medicaid inpatient hospital settings only. An HCAC is defined as "condition occurring in any inpatient hospital setting, identified currently or in the future, as a hospital-acquired condition by the Secretary of Health and Human Services under Section 1886(d)(4)(D) of the Social Security Act. HCACs presently include the full list of Medicare's hospital acquired conditions, except for DVT/PE following total knee or hip replacement in pediatric and obstetric patients.

Other Provider-Preventable Conditions (OPPC) is more broadly defined to include inpatient and outpatient settings. An OPPC is a condition occurring in any health care setting and includes, at a minimum, three existing Medicare National Coverage Determinations for OPPCs. Under this category, AmeriHealth Caritas DC will not reimburse providers for any of the following never events in any inpatient or outpatient setting: (i) surgery performed on the wrong body part; (ii) surgery performed on the wrong patient; (iii) wrong surgical procedure performed on a patient.

Submitting Claims Involving a PPC

In addition to broadening the definition of PPCs, the ACA requires payers to make *pre-payment* adjustments. That is, a PPC must be reported by the Provider at the time a claim is submitted.

There are some circumstances under which a PPC adjustment will not be taken, or will be lessened. For example:

- No payment reduction will be imposed if the condition defined as a PPC for a particular patient existed prior to the initiation of treatment for that patient by the Provider. Please refer to the Reporting a Present on Admission section for details.
- Reductions in Provider payment may be limited to the extent that the identified PPC would otherwise result in an increase in payment; and the Plan can reasonably isolate for nonpayment the portion of the payment directly related to treatment for, and related to the PPC.

Practitioner/Dental Providers

• If a PPC occurs, Providers must report the condition through the claims submission process. Note that this is required even if the Provider does not intend to submit a claim for reimbursement for the services. The requirement applies to Providers submitting claims on the CMS-1500 or 837-P forms, as well as and dental Providers billing via ADA claim form or 837D formats.

For professional service claims, please use the following claim type and format:

Claim Type:

- Report a PPC by billing the procedure of the service performed with the applicable modifier: PA (surgery, wrong body part); PB (Surgery, wrong patient) or PC (wrong site surgery) in 24D of the CMS 1500 claim form.
- Dental Providers must report a PPC on the paper ADA claim form using modifier PA, PB or PC on the claim line, or report modifiers PA, PB or PC in the remarks section or claim note of a dental claim form.

Claim Format:

• Report the external cause of injury codes, such as Y65.51, Y65.52 or Y65.53 in field 21 [and/or] field 24E of the CMS 1500 claim form.

Inpatient/Outpatient Facilities

• Providers submitting claims for facility fees must report a PPC via the claim submission process. Note that this reporting is required even if the Provider does not intend to submit a claim for reimbursement of the services. This requirement applies to Providers who bill inpatient or outpatient services via UB-04 or 837I formats.

For Inpatient facilities

When a PPC is not present on admission (POA) but is reported as a diagnosis associated with the hospitalization, the payment to the hospital will be reduced to reflect that the condition was hospital-acquired. When submitting a claim which includes treatment as a result of a PPC, facility providers are to include the appropriate ICD-10 diagnosis codes, including applicable external cause of injury on the claim in field 67 A – Q. Examples of ICD-10 and external cause of injury include:

- Wrong surgery on correct patient Y65.51;
- Surgery on the wrong patient, Y65.52;
- Surgery on wrong site Y65.53

• If, during an acute care hospitalization, a PPC causes the death of a patient, the claim should reflect the Patient Status Code 20 "Expired".

For per-diem or percent of charge based hospital contracts, claims including a PPC must be submitted via paper claim with the patient's medical record. These claims will be reviewed against the medical record and payment adjusted accordingly. Claims with PPC will be denied if the medical record is not submitted concurrent with the claim. All information, including the patient's medical record and paper claim should be sent to:

Medical Claim Review AmeriHealth Caritas DC/Medicaid Attn: Claims Processing Department P.O. Box 7342 London, KY 40742

OR

AmeriHealth Caritas DC/Alliance Attn: Claims Processing Department P.O. Box 7354 London, KY 40742

For DRG-based hospital contracts, claims with a PPC will be adjudicated systematically, and payment will be adjusted based on exclusion of the PPC DRG. Facilities need not submit copies of medical records for PPCs associated with this payment type.

For Outpatient Providers

Outpatient facility providers submitting a claim that includes treatment required because of a PPC must include the appropriate ICD-10 diagnosis codes, including applicable external cause of injury on the claim in field 67 A – Q. Examples of ICD-10 and external cause of injury codes include:

- Wrong surgery on correct patient Y65.51;
- Surgery on the wrong patient, Y65.52; and
- Surgery on wrong site Y65.53.

UB-04 or 837I

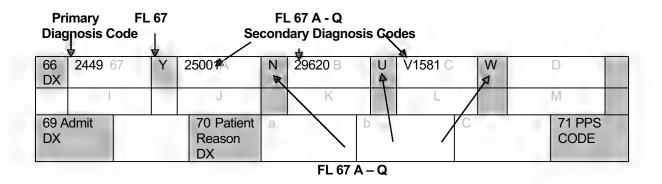
- Valid POA indicators are as follows, blanks are not acceptable:
- "Y" = Yes = present at the time of inpatient admission
- "N" = No = not present at the time of inpatient admission
- "U" = Unknown = documentation is insufficient to determine if condition was present at time of inpatient admission
- "W" = Clinically Undetermined = provider is unable to clinically determine whether condition was present at time of inpatient admission or not
- 1 = Exempt from POA reporting for paper claims
- Blank = Exempt from POA reporting for electronic claims

A. Reporting POA on the UB-04 Claim Form

Fields 67 A - Q:

• Valid primary and secondary diagnosis codes (up to 5 digits), are to be placed in the unshaded portion of 67 A – Q, followed by the applicable POA indicator (1 character) in the shaded portion of 67 A – Q.

Sample UB-04 populated with primary and secondary diagnosis codes, and POA indicators:



B. Reporting POA in Electronic 837I Format

Provider is to submit their POA data via the NTE segment on all 837I claims (005010X223A2).

- Although this segment can repeat, Plan requires provider submit POA data on a single NTE Segment. No additional NTE segments with the letters POA will be validated.
- NTE01 must contain POA as the first three characters or the POA data will not be picked up. NTE*POA~
- NTE segment must only contain details pertaining to the Principal and Other Diagnosis found in the HI segment with qualifiers BK for Principal and BF for Other Diagnosis prior to the ending Z (or X).
- The POA indicator for the BN External Cause of Injury on the NTE segment with POA is entered following the ending Z (or X). This is required by Change Healthcare (formerly Emdeon) for Medicare Claims as well.
- No POA Indicator is to be sent for the BJ/ZZ Admitting Diagnosis Data. Following the letters POA in the NTE segment is to be only those identified on the Medicare Bulletin. 1, Y, N, U, W are valid, with ending characters of X or Z and E Code indicator.

Example:

1st claim:

1 Principal and 2 Other Diagnosis NTE*ADD*POAYNUZ~

2nd Claim:

1 Principal and 3 Other Diagnosis and an ECode NTE*ADD*POAYYNIZY~

Common Causes of Claim Processing Delays, Rejections or Denials

Authorization Invalid or Missing - A valid authorization number must be included on the claim form for all services requiring prior authorization.

Attending Physician ID Missing or Invalid – Inpatient claims must include the name of the physician who has primary responsibility for the patient's medical care or treatment, and the medical license number on the appropriate lines in field number 82 (Attending Physician ID) of the UB-04 (CMS 1450) claim form. A valid medical license number is formatted as 2 alpha, 6 numeric, and 1 alpha character (AANNNNNA) **OR** 2 alpha and 6 numeric characters (AANNNNNN).

Billed Charges Missing or Incomplete – A billed charge amount must be included for each service/procedure/supply on the claim form.

Clinical Laboratory Improvement Amendments (CLIA) Missing - All clinical lab services billed to Medicaid must have a CLIA number in field number 23.

Diagnosis Code Missing Required Digits – Precise coding sequences must be used in order to accurately complete processing. Review the ICD-10-CM or ICD-10 manual for the appropriate categories, subcategories, and extensions. After October 1, 2015, three-digit category codes are required at a minimum. Refer to the coding manuals to determine when additional alpha or numeric digits are required. Use "X" as a place holder where fewer than seven digits are required. Submit the correct ICD qualifier to match the ICD code being submitted.

Diagnosis, Procedure or Modifier Codes Invalid or Missing Coding from the most current coding manuals (ICD-10-CM, CPT or HCPCS) is required in order to accurately complete processing. All applicable diagnosis, procedure and modifier fields must be completed.

DRG Codes Missing or Invalid – Hospitals contracted for payment based on DRG codes must include this information on the claim form.

EOBs (Explanation of Benefits) from Primary Insurers Missing or Incomplete – A copy of the EOB from all third party insurers must be submitted with the original claim form. Include pages with run dates, coding explanations and messages. Payment from the previous payer may be submitted on the 837I or 837P. Besides the information supplied in this document, the line item details may be sent in the SVD segment. Include the adjudication date at the other payer in the DTP, qualifier 573. COB pertains to the other payer found in 2330B. For COB, the plan is considered the payer of last resort.

EPSDT Information Missing or Incomplete – The Plan requires EPSDT screening claims to be submitted by mail using the CMS 1500 Federal claim form, the Universal Billing form (UB-04), or electronically using the HIPAA compliant 837 Professional Claims (837P) transaction or the Institutional Claims (837I) transaction.

External Cause of Injury Codes – External Cause of Injury "E" diagnosis codes should not be billed as primary and/or admitting diagnosis. Include applicable POA Indicators with ECI codes.

Future Claim Dates – Claims submitted for Medical Supplies or Services with future claim dates will be denied, for example, a claim submitted on October 1 for bandages that are delivered for October 1 through October 31 will deny for all days except October 1.

Handwritten Claims – Handwritten claims are not accepted. Handwritten information often causes delays in processing or inaccurate payments due to reduced clarity.

Highlighted Claim Fields (See Illegible Claim Information)

Illegible Claim Information – Information on the claim form must be legible in order to avoid delays or inaccuracies in processing. Review billing processes to ensure that forms are typed in black ink, that no fields are highlighted (this causes information to darken when scanned or filmed), and that spacing and alignment are appropriate.

Incomplete Forms – All required information must be included on the claim forms in order to ensure prompt and accurate processing.

Enrollee Name Missing – The name of the enrollee must be present on the claim form and must match the information on file with the Plan.

Enrollee Plan Identification Number Missing or Invalid – The Plan's assigned identification number must be included on the claim form or electronic claim submitted for payment.

Enrollee Date of Birth does not match Enrollee ID Submitted – a newborn claim submitted with the mother's ID number will be pended for manual processing causing delay in prompt payment.

Newborn Claim Information Missing or Invalid – Always include the first and last name of the mother and baby on the claim form. If the baby has not been named, insert "Baby Girl" or "Baby Boy" in front of the mother's last name as the baby's first name. Verify that the appropriate last name is recorded for the mother and baby.

Ordering or Rendering Information Missing or Invalid – For Professional claims, if the claim has neither Ordering nor Referring Provider NPI submitted, then it will be denied for ORP with an EXCD_ID and Denial reason.

Payer or Other Insurer Information Missing or Incomplete – Include the name, address and policy number for all insurers covering the Plan enrollee.

Place of Service Code Missing or Invalid – A valid and appropriate two digit numeric code must be included on the claim form. Refer to CMS 1500 coding manuals for a complete list of place of service codes.

Provider Name Missing – The name of the provider of service must be present on the claim form and must match the service provider name and TIN on file with the Plan.

Provider NPI Number Missing or Invalid – The individual NPI and group NPI numbers for the service provider must be included on the claim form.

Revenue Codes Missing or Invalid – Facility claims must include a valid four-digit numeric revenue code. Refer to UB-04 coding manuals for a complete list of revenue codes.

Spanning Dates of Service Do Not Match the Listed Days/Units – Span-dating is only allowed for identical services provided on consecutive dates of service. Always enter the corresponding number of consecutive days in the days/unit field.

Signature Missing – The signature of the practitioner or provider of service must be present on the claim form and must match the service provider name, NPI and TIN on file with the Plan.

Tax Identification Number (TIN) Missing or Invalid - The Tax I. D. number <u>must be present and must match the service provider name and payment entity</u> (vendor) on file with the Plan.

Taxonomy –The provider's taxonomy number is required wherever requested in claim submissions. CMS-1500 field 19 and 33b.

Third Party Liability (TPL) Information Missing or Incomplete – Any information indicating a work related illness/injury, no fault, or other liability condition must be included on the claim form. Additionally, a copy of the primary insurer's explanation of benefits (EOB) or applicable documentation must be forwarded along with the claim form.

Type of Bill – A code indicating the specific type of bill (e.g., hospital inpatient, outpatient, replacements, voids, etc.). The first digit is a leading zero. Do not include the leading zero on electronic claims. Adjusted claims may be sent via paper or EDI.



IMPORTANT BILLING REMINDERS:

- Include all primary and secondary diagnosis codes on the claim. All primary and secondary diagnosis codes must have a corresponding POA indicator.
- Missing or invalid data elements or incomplete claim forms will cause claim processing delays, inaccurate payments, rejections or denials.
- Regardless of whether reimbursement is expected, the billed amount of the service must be documented on the claim. Missing charges will result in rejections or denials.
- All billed codes must be complete and valid for the time period in which the service is rendered. Incomplete, discontinued, or invalid codes will result in claim rejections or denials.
- State level HCPCS coding takes precedence over national level codes unless otherwise specified in individual provider contracts.
- The services billed on the claim form should exactly match the services and charges detailed on the accompanying EOB. If the EOB charges appear different due to global coding requirements of the primary insurer, submit claim with the appropriate coding which matches the total charges on the EOB.
- EPSDT services may be submitted electronically or on paper.
- Submitting the original copy of the claim form will assist in assuring claim information is legible.
- The *individual provider name* and NPI number as opposed to the group NPI number must be indicated on the claim form.
- Do not highlight any information on the claim form or accompanying documentation. Highlighted information will become illegible when scanned or filmed.

- Do not attach notes to the face of the claim. This will obscure information on the claim form or may become separated from the claim prior to scanning.
- Although the newborn claim is submitted under the mother's ID, the claim must be processed under the baby's ID. The claim will not be paid until the state confirms eligibility and enrollment in the plan.
- The claim for baby *must* include the *baby's date of birth* as opposed to the mother's date of birth. Claim must also include *baby's birth weight (value code 54)*.
- On claims for twins or other multiple births, indicate the birth order in the patient name field, e.g., Baby Girl Smith *A*, Baby Girl Smith *B*, etc.
- Date of service and billed charges should exactly match the services and charges detailed on the accompanying EOB. If the EOB charges appear different due to global coding requirements of the primary insurer, submit claim with the appropriate coding which matches the total charges on the EOB.
- The *individual service provider name and NPI number* must be indicated on all claims, including claims from outpatient clinics. Using only the group NPI or billing entity name and number will result in rejections, denials, or inaccurate payments.
- When the provider or facility has more than one NPI number, use the NPI number that matches the services submitted on the claim form. Imprecise use of NPI number's results in inaccurate payments or denials.
- When submitting electronically, the provider NPI number must be entered at the claim level as opposed to the claim line level. Failure to enter the provider NPI number at the claim level will result in rejection. Please review the rejection report from the EDI software vendor each day.
- Claims without the provider signature or signature on file (SOF) will be rejected. The provider is responsible for re-submitting these claims within 365 calendar days from the date of service.
- Claims without a tax identification number (TIN) will be rejected. The provider is responsible for re-submitting these claims within 365 calendar days from the date of service.
- Any changes in a participating provider's name, address, NPI number, or tax identification number(s) must be reported to the Plan immediately. Contact your Provider Account Executive to assist in updating the Plan's records.
- According to the American Medical Association (AMA) and the Centers for Medicare and Medicaid Services (CMS), a modifier provides the means to report or indicate that a service or procedure that has been performed has been altered by some specific circumstance but not changed in its definition or code. It may also provide more information about a service such as it was performed more than once, unusual events occurred, or it was performed by more than one physician and/or in more than one location. The use of a modifier may affect payment.

Electronic Data Interchange (EDI) for Medical and Hospital Claims

Electronic Data Interchange (EDI) allows faster, more efficient and cost-effective claim submission for providers. EDI, performed in accordance with nationally recognized standards, supports the health care industry's efforts to reduce administrative costs.

The benefits of billing electronically include:

• Reduction of overhead and administrative costs. EDI eliminates the need for paper claim submission. It has also been proven to reduce claim re-work (adjustments).

- Receipt of clearinghouse reports makes it easier to track the status of claims.
- Faster transaction time for claims submitted electronically. An EDI claim averages about 24 to 48 hours from the time it is sent to the time it is received. This enables providers to easily track their claims.
- Validation of data elements on the claim form. By the time a claim is successfully received electronically, information needed for processing is present. This reduces the chance of data entry errors that occur when completing paper claim forms.
- Quicker claim completion. Claims that do not need additional investigation are generally processed quicker. Reports have shown that a large percentage of EDI claims are processed within 10 to 15 days of their receipt.

All the same requirements for paper claim filing apply to electronic claim filing.

Important: Please allow for normal processing time before resubmitting the claim either through EDI or paper claim. This will reduce the possibility of your claim being rejected as a duplicate claim.

Important: In order to verify satisfactory receipt and acceptance of submitted records, please review both the Change Healthcare (formerly Change Healthcare) Acceptance report, and the R059 Plan Claim Status Report.

Refer to the Claim Filing section for general claim submission guidelines.

ELECTRONIC CLAIMS SUBMISSION (EDI)

Electronic Claims

AmeriHealth Caritas DC participates with Change Healthcare (CHC), (formerly Emdeon). As long as you have the capability to send EDI claims to CHC, whether through direct submission or through another clearinghouse/vendor, you may submit claims electronically. Electronic claim submissions to AmeriHealth Caritas DC should follow the same process as other electronic commercial submissions.

To initiate electronic claims:

- Contact your practice management software vendor or EDI software vendor.
- Inform your vendor of AmeriHealth Caritas DC's EDI Payer ID#: 77002.
- You may also contact CHC at 877-363-3666 for information on contracting for direct submission to CHC.

AmeriHealth Caritas DC does not require CHC payer enrollment to submit EDI claims. Any additional questions may be directed to the AmeriHealth Caritas DC EDI Technical Support Hotline

by calling 888-656-2383 and selecting the appropriate prompts or by emailing to EDI.DC@amerihealthcaritasdc.com

The following sections describe the procedures for electronic submission for hospital and medical claims. Included are a high level description of claims and report process flows, information on unique electronic billing requirements, and various electronic submission exclusions.

Hardware/Software Requirements

There are many different products that can be used to bill electronically. As long as you have the capability to send EDI claims to Change Healthcare, whether through direct submission or through another clearinghouse/vendor, you can submit claims electronically.

Contracting with Change Healthcare and Other Electronic Vendors

If you are a provider interested in submitting claims electronically to the Plan but do not currently have Change Healthcare EDI capabilities, you can contact the Change Healthcare Provider Support Line at **1-800-845-6592**. You may also choose to contract with another EDI clearinghouse or vendor who already has Change Healthcare capabilities.

Contacting the EDI Technical Support Group

Providers interested in sending claims electronically may contact the EDI Technical Support Group for information and assistance in beginning electronic submissions.

When ready to proceed:

- Read over the instructions within this booklet carefully, with special attention to the information on exclusions, limitations, and especially, the rejection notification reports.
- Contact your EDI software vendor and/or Change Healthcare to inform them you wish to initiate electronic submissions to the Plan.
- Be prepared to inform the vendor of the Plan's electronic payer identification number.

Important: Change Healthcare is the largest clearinghouse for EDI Healthcare transactions in the world. It has the capability to accept electronic data from numerous providers in several standardized EDI formats and then forwards accepted information to carriers in an agreed upon format.

Important: Contact EDI Technical Support at:

AmeriHealth Caritas DC EDI Technical Support Hotline-888-656-2383.

Email: edi.dc@amerihealthcaritasdc.com.

Important: Providers using Change Healthcare or other clearinghouses and vendors are responsible for arranging to have rejection reports forwarded to the appropriate billing or open receivable departments.

Important: the Payer ID for AmeriHealth Caritas DC is 77002

NOTE: Plan payer specific edits are described in Exhibit 99 at Change Healthcare.

Specific Data Record Requirements

Claims transmitted electronically must contain all the same data elements identified within the Claim Filing section of this booklet. Change Healthcare or any other EDI clearinghouse or vendor may require additional data record requirements.

Electronic Claim Flow Description

In order to send claims electronically to the Plan, all EDI claims must first be forwarded to Change Healthcare. This can be completed via a direct submission or through another EDI clearinghouse or vendor.

Once Change Healthcare receives the transmitted claims, the claim is validated for HIPAA compliance and the Plan's Payer Edits as described in Exhibit 99 at Change Healthcare. Claims not meeting the requirements are immediately rejected and sent back to the sender via a Change Healthcare error report. The name of this report can vary based upon the provider's contract with their intermediate EDI vendor or Change Healthcare.

Accepted claims are passed to the Plan, and Change Healthcare returns an acceptance report to the sender immediately.

Claims forwarded to the Plan by Change Healthcare are immediately validated against provider and enrollee eligibility records. Claims that do not meet this requirement are rejected and sent back to Change Healthcare, which also forwards this rejection to its trading partner – the intermediate EDI vendor or provider. Claims passing eligibility requirements are then passed to the claim processing queues. Claims are not considered as received under timely filing guidelines if rejected for missing or invalid provider or enrollee data.

Providers are responsible for verification of EDI claims receipts. Acknowledgements for accepted or rejected claims received from Change Healthcare or other contracted EDI software vendors, must be reviewed and validated against transmittal records daily.

Since Change Healthcare returns acceptance reports directly to the sender, submitted claims not accepted by Change Healthcare are not transmitted to the Plan.

• If you would like assistance in resolving submission issues reflected on either the Acceptance or R059 Plan Claim Status reports, contact the Change Healthcare Provider Support Line at **1-800-845-6592**.

If you need assistance in resolving submission issues identified on the R059 Plan Claim Status report, contact the EDI Technical Support Hotline at 888-656-2383 or by email at: **EDI.DC@amerihealthcaritasdc.com**

Important: Rejected electronic claims may be resubmitted electronically once the error has been corrected.

Important: Change Healthcare will produce an Acceptance report * and a R059 Plan Claim Status Report** for *its* trading partner whether that is the EDI vendor or provider. Providers using Change Healthcare or other clearinghouses and vendors are responsible for arranging to have these reports forwarded to the appropriate billing or open receivable departments.

- * An Acceptance report verifies acceptance of each claim at Change Healthcare.
- ** A R059 Plan Claim Status Report is a list of claims that passed Change Healthcare's validation edits. However, when the claims were submitted to the Plan, they encountered provider or enrollee eligibility edits.

Important: Claims are not considered as received under timely filing guidelines if rejected for missing or invalid provider or enrollee data.

Timely Filing Note: Your claims must be received by the EDI vendor by 9 p.m. in order to be transmitted to the Plan the next business day.

Important: Contact Change Healthcare Provider Support Line at **1-800-845-6592**.

Important: Claims submitted can only be verified using the Accept and/or Reject Reports. Contact your EDI software vendor or Change Healthcare to verify you receive the reports necessary to obtain this information.

Important: When you receive the Rejection report from Change Healthcare or your EDI vendor, the plan does not receive a record of the rejected claim.

Invalid Electronic Claim Record Rejections/Denials

All claim records sent to the Plan must first pass Change Healthcare HIPAA edits and Plan specific edits prior to acceptance. Claim records that do not pass these edits are invalid and will be rejected without being recognized as received at the Plan. In these cases, the claim must be corrected and re-submitted within the required filing deadline of 365 calendar days from the date of service. It is important that you review the Acceptance or R059 Plan Claim Status reports received from Change Healthcare or your EDI software vendor in order to identify and re-submit these claims accurately.

Plan Specific Electronic Edit Requirements

The Plan currently has two specific edits for professional and institutional claims sent electronically.

837P -005010X222A1- Provider ID Payer Edit states the ID must be less than 13 alphanumeric digits.

837I – 005010X223A2 – Provider ID Payer Edit states the ID must be less than 13 alphanumeric digits.

Important: Provider NPI number validation is not performed at Change Healthcare. Change Healthcare will reject claims for provider NPI only if the provider number fields are empty.

Important: The Plan's Provider ID is recommended as follows:

837P - Loop 2310B, REF*G2[PIN]

837I - Loop 2310A, REF*G2 [PIN]

NPI Processing – The Plan's Provider Number is determined from the NPI number using the following criteria:

- 1. Plan ID, Tax ID and NPI number
- 2. If no single match is found, the Service Location's full 9 character ZIP code + 4 is used

- 3. If no service location is include, the billing address full 9 character ZIP code + 4 will be used
- 4. If no single match is found, the required Taxonomy is used
- 5. If no single match is found, the claim is sent to the Invalid Provider queue (IPQ) for processing
- 6. If a plan provider ID is sent using the G2 qualifier, it is used as provider on the claim The legacy Plan ID is used as the primary ID on the claim
- 7. If you have submitted a claim, and you have not received a rejection report, but are unable to locate your claim via NaviNet, it is possible that your claim is in review by the Plan. Please check with provider services and update you NPI data as needed. It is essential that the service location of the claim match the NPI information sent on the claim in order to have your claim processed effectively.

Exclusions

Certain claims are excluded from electronic billing. These exclusions fall into two groups and apply to inpatient and outpatient claim types.

Excluded Claim Categories. At this time, these claim records must be submitted on paper.

Claim records for medical, administrative or claim appeals

Excluded Provider Categories. Claims issued on behalf of the following providers must be submitted on paper.

Providers not transmitting through Change Healthcare or providers sending to Vendors that are not transmitting (through Change Healthcare) NCPDP Claims

Important: Requests for adjustments may be submitted three ways:

- 1. You may open a claims investigation via NaviNet with the claims adjustment inquiry function.
- 2. Requests for adjustments may be submitted by telephone to Provider Claim Services: 202-408-2237 or 888-656-2383
- 3. If you prefer to write, please be sure to stamp each claim submitted "corrected" or "resubmission" and address the letter to:

AmeriHealth Caritas DC/Medicaid Attn: Claims Processing Department P.O. Box 7342 London, KY 40742

OR

AmeriHealth Caritas DC/Alliance Attn: Claims Processing Department P.O. Box 7354 London, KY 40742

Common Rejections

Invalid Electronic Claim Records - Common Re	ejections from Change Healthcare

Claims with missing or invalid batch level records

Claim records with missing or invalid required fields

Claim records with invalid (unlisted, discontinued, etc.) codes (CPT-4, HCPCS, ICD-10, etc.)

Claims without provider numbers

Claims without enrollee numbers

Claims in which the date of birth submitted does not match the enrollee ID.

Invalid Electronic Claim Records – Common Rejections from the Plan (EDI Edits within the Claim System)

Claims received with invalid provider numbers

Claims received with invalid enrollee numbers

Claims received with invalid enrollee date of birth

Best Practices for Submitting Corrected Claims

The corrected claims process begins when you receive an explanation of payment (EOP) from AmeriHealth Caritas DC detailing the claims processing results.

A corrected claim should only be submitted for a claim that has already paid and you need to correct information on the original submission.

Electronic data interchange (EDI) is the preferred method for submitting corrected claims due to its speed, versatility and accuracy. For convenience, the instructions for submitting paper claims are also included at the end of this section.

	File a New Claim When		File a Corrected Claim When
1	The claim was never previously billed	1	You received a full or partial payment on a claim but you identified that information must be corrected (some examples:. billed wrong # of units, missing claim line, updates to charge amounts, adding a modifier)

2	No payment was received - If the entire claim allows zero dollars, make the appropriate changes and resubmit as a new claim. Do not submit as a corrected claim.	2	You submitted a claim for the wrong enrollee. Submit a frequency code 8 and request a void of the original submission
3	Receive a rejection letter to a paper claim indicating invalid or required missing data elements, such as the provider tax identification number or enrollee ID number.		
4	Received a rejection notice at your electronic claim clearinghouse (277CA) indicating invalid or missing a required data element.		
5	The original claim denied for primary carrier EOB and now you have the primary carrier EOB		
6	The claim denied for eligibility and now the eligibility has been updated and the enrollee has active coverage.		

Adhering to the following claims filing best practices may reduce duplicate service denials and other unexpected processing results.

- 1. Submit all services on the corrected claim that were on the original claim plus the corrected information. This includes services that may have already paid on the original claim submission. The corrected claim will replace all of the information on the original claim. As an example, the original claim had two lines; the correction was to add a third line. Submit all three lines not just the third line you are attempting to add.
- 2. Do not submit corrected services from multiple claims on one corrected claim.
- 3. Do not submit a corrected claim if additional information is requested, such as medical records, UNLESS a change is made to the original claim submission.
- 4. When changing an enrollee ID number for a processed claim: Submit a voided claim (frequency 8) canceling charges for the original claim, AND submit a new claim with the correct enrollee ID number.
- 5. Always provide the appropriate original claim number associated with the corrected claim.
- 6. Apply the appropriate frequency code in the defined location of the 1500/UB claim form,
- 7. Handwriting or stamping the words "corrected, resubmitted or voided" on the paper claim will cause the claim to be rejected.

Corrected claim instruction table:

1a: Submit Co	1a: Submit Corrected Claim After receiving an 835 showing claim was paid or Denied			
	EDI 1500	Paper 1500	EDI UB	Paper UB
Use	2300, CLM05-	Field 22, 1st	2300, CLM05-	Field 8, 4 th
frequency 7	3=7	character=7	3=7	character=7
for replacing				
a claim				
Use	2300, CLM05-	Field 22, 1st	2300, CLM05-	Field 8, 4 th
Frequency 8	3=8	character=8	3=8	character=8
to void or				
cancel a				
prior claim				
Always	2300, REF01= F8	Field 22,	2320, REF01=F8	Field 64, characters 1-
Submit the	and REF02= the	characters 2-13	and REF02=	12.
Original	original claim		original claim	
Claim	number from the		number from the	
Number	835		835	
1b: Submit (R	e-Submit) A Claim	After receiving an	835 showing clain	n was Rejected
	Address the	Address the	Address the	Address the rejection
	rejection	rejection	rejection	reason(s) and re-
	reason(s) and re-	reason(s) and	reason(s) and	submit the claim using
	submit the claim	re-submit the	re-submit the	the same frequency
	using the same	claim using the	claim using the	code originally
	frequency code	same frequency	same frequency	submitted.
	originally	code originally	code originally	
	submitted.	submitted.	submitted.	

Providers using electronic data interchange (EDI) can submit "Professional" corrected claims* electronically rather than via paper to the Plan.

*Corrected claims are resubmissions of an existing claim with a specific change that you have made, such as changes to CPT codes, diagnosis codes or billed amounts. It is not a request to review the processing of a claim. The successful submission of a corrected claim will cause the retraction and complete replacement of the original claim.

Your EDI clearinghouse or vendor needs to:

- ✓ Use "7" for replacement of a prior claim utilizing bill type in loop 2300, CLM05-03 (837P). Use "8" to void a prior claim
- ✓ Include the original claim number in loop 2300, segment REF01=F8 and REF02=the original claim number; no dashes or spaces.
- ✓ **Do** include the plan's claim number in order to submit your claim with the 7 or 8.
- ✓ Corrected claims for which the original claim number cannot be validated will be rejected.

- ✓ **Do** use this indicator for claims that were previously processed (approved or denied)
- ✓ **Do Not** use this indicator if the corrected claim is for a different enrollee ID or Provider Tax ID. The original claim must be voided and a new claim submitted for these situations.
- ✓ **Do not** use this indicator for claims that contained errors and were not processed (rejected upfront)
- ✓ **Do not** submit corrected claims electronically and via paper at the same time
 - o For more information, please contact the EDI Hotline at 888-656-2383
 - o or: EDI.DC@amerihealthcaritasdc.com
 - o Providers using our NaviNet portal, (<u>www.navinet.net</u>) can view their corrected claims. You may open a claims investigation via NaviNet with the claims adjustment inquiry function.

Providers using electronic data interchange (EDI) can submit "Institutional" corrected claims electronically rather than via paper to the Plan.

Your EDI clearinghouse or vendor needs to:

- ✓ Use "7" for replacement of a prior claim utilizing bill type in loop 2300, CLM05-03 (837P). Use "8" to void a prior claim
- ✓ Include the original claim number in Loop 2300, segment REF01=F8 and REF02=the original claim number; no dashes or spaces.
- ✓ **Do** include the plan's claim number in order to submit your claim with the 7 or 8.
- ✓ Corrected claims for which the original claim number cannot be validated will be rejected.
- ✓ **Do** use this indicator for claims that were previously processed (approved or denied)
- ✓ **Do Not** use this indicator if the corrected claim is for a different enrolleeID or Provider Tax ID. The original claim must be voided and a new claim submitted for these situations.
- ✓ **Do not** use this indicator for claims that contained errors and were not processed (rejected upfront)
- ✓ **Do not** submit corrected claims electronically and via paper at the same time
 - o For more information, please contact the EDI Hotline at: 1-866-935-6686
 - o or via email at: edi.acde@amerihealthcaritas.com
 - o Providers using our NaviNet portal, (www.navinet.net) can view their corrected claims. You may open a claims investigation via NaviNet with the claims adjustment inquiry function.

Providers can submit "Professional" corrected claims on the 1500 paper form.

Requirements for corrected claims using the 1500 paper form:

- ✓ Use "7" for replacement of a prior claim utilizing bill type in loop 2300, CLM05-03 (837P). Use "8" to void a prior claim
- ✓ Place the number in the "Submission Code" section of the field.
- ✓ Include the original claim number in "Original Ref. No." section of the field with no dashes or spaces.

- ✓ **Do** include the plan's claim number in order to submit your claim with the 7 or 8.
- ✓ Corrected claims for which the original claim number cannot be validated will be rejected.
- ✓ **Do** use this indicator for claims that were previously processed (approved or denied).
- ✓ **Do Not** use this indicator if the corrected claim is for a different enrollee ID or Provider Tax ID. The original claim must be voided and a new claim submitted for these situations.
- ✓ **Do not** use this indicator for claims that contained errors and were not processed (rejected upfront)
- ✓ **Do not** submit corrected claims electronically and via paper at the same time
 - o For more information, please contact the EDI Hotline at 888-656-2383
 - o or: EDI.DC@amerihealthcaritasdc.com
 - o Providers using our NaviNet portal, (<u>www.navinet.net</u>) can view their corrected claims faster than available with paper submission processing.

Send all corrected or resubmitted paper claims to:

AmeriHealth Caritas DC/Medicaid Attn: Claims Processing Department P.O. Box 7342 London, KY 40742

OR

AmeriHealth Caritas DC/Alliance Attn: Claims Processing Department P.O. Box 7354 London, KY 40742

Providers can submit "Institutional" corrected claims on the UB-04 paper form.

Requirements for corrected claims using the UB-04 paper form:

- ✓ Use "7" for replacement of a prior claim utilizing bill type in loop 2300, CLM05-03 (837P). Use "8" to void a prior claim
- ✓ Include the original claim number in field 64, "DCN" (Document Control Number).
- ✓ **Do** include the plan's claim number in order to submit your claim with the 7 or 8.
- ✓ Corrected claims for which the original claim number cannot be validated will be rejected.
- ✓ **Do** use this indicator for claims that were previously processed (approved or denied).
- ✓ **Do Not** use this indicator if the corrected claim is for a different enrollee ID or Provider Tax ID. The original claim must be voided and a new claim submitted for these situations.
- ✓ **Do not** use this indicator for claims that contained errors and were not processed (rejected upfront)
- ✓ **Do not** submit corrected claims electronically and via paper at the same time
 - o For more information, please contact the EDI Hotline at 888-656-2383
 - o or: EDI.DC@amerihealthcaritasdc.com.

o Providers using our NaviNet portal, (www.navinet.net) can view their corrected claims faster than available with paper submission processing. You may open a claims investigation via NaviNet with the claims adjustment inquiry function.

Send all corrected or resubmitted paper claims to:

Claim Processing Department

AmeriHealth Caritas DC/Medicaid Attn: Claims Processing Department P.O. Box 7342 London, KY 40742

OR

AmeriHealth Caritas DC/Alliance Attn: Claims Processing Department P.O. Box 7354 London, KY 40742

Important: Claims *originally rejected for missing or invalid data elements* must be corrected and resubmitted within 365 calendar days from the date of service. Rejected claims are not registered as received in the claim processing system. (Refer to the definitions of rejected and denied claims on page 1 and to detailed instructions in the Best Practices for Submitting Corrected Claims section.)

Important: Before resubmitting claims, check the status of both your original and corrected claims online at www.navinet.net. You may open a claims investigation via NaviNet with the claims adjustment inquiry function.

Important: Corrected Professional claims can be resubmitted electronically using the appropriate bill type to indicate that it is a corrected claim.

Contact Change Healthcare Provider Support Line at: **1-800-845-6592.**

Contact AmeriHealth Caritas District of Columbia EDI Technical Support at: 1-888-656-2383

Important: Provider NPI number validation is not performed at Change Healthcare. Change Healthcare will reject claims for provider NPI only if the provider number fields are empty.

Important: The Plan's Provider ID is recommended as follows:

837P - Loop 2310B, REF*G2[PIN]

837I - Loop 2310A, REF*G2 [PIN]

Electronic Billing Inquiries

Action	Contact
If you would like to transmit claims electronically	Contact Change Healthcare Provider Support Line at:
	1-800-845-6592
If you have general EDI questions	Contact EDI Technical Support at: 888-656-2383
	Or via email: EDI.DC@amerihealthcaritasdc.com
If you have questions about specific claims transmissions or acceptance and R059 - Claim Status reports	Contact your EDI Software Vendor or call the Change Healthcare Provider Support Line at 1-800-845-6592
If you have questions about your R059 – Plan Claim Status (receipt or completion dates)	Contact Provider Claim Services at 888-656-2383
If you have questions about claims that are reported on the Remittance Advice	Contact Provider Claim Services at 888-656-2383
If you need to know your provider NPI number	Contact Provider Claim Services at 888-656-2383
If you would like to update provider, payee, NPI, UPIN, tax ID number or	Notify Provider Network Management in writing at:
payment address information	Please Contact Provider Services: By Fax: 202-408-1277 By Telephone: 202-408-2237 or toll-free at 1-888-656-2383.
For questions about changing or verifying provider information	
If you would like information on the 835 Remittance Advice:	Contact your EDI Vendor
Check the status of your claim:	Review the status of your submitted claims on NaviNet or open a claims investigation for submitted claims on NaviNet at www.navinet.net via the claims adjustment inquiry function.
Sign up for NaviNet	www.navinet.net
	NaviNet Customer Service: 1-888-482-8057

Guidance on Submitting Interim Claims

Reminder: Claim dates of service must always fall within the statement period.

_	EDI 1500	D1500	EDI UB	Dam an HD
	EDI 1500	Paper 1500		Paper UB
Professional of	claims and inp	atient stays th	at fall within	the
statement per	riod:			
New admit	2400, DTP03 =	Field 24A, dates	2300,	Field 4, Type of
through	DOS, 2400	of Service: Enter	CLM05=1, also	Bill, last
discharge claim;	SV104 = Days or	From and To	required are	character=1 also
use Frequency	Units, Otherwise	dates ('To' S/B	Discharge	required are
Code 1 Admit -	N/A.	blank for single	Hour: 2300,	Discharge Hour:
Discharge and		day services.	DTP03 and	2300, DTP03 and
make sure to		Field 24G, Days	Patient	Patient Discharge
include all dates		or Units,	Discharge	Status: 2300
of service		Otherwise N/A.	Status: 2300	CL103
Y 1 .111	C	1 6	CL103	
	g: frequency co		_	
	ent periods or	the claim exce	eds claim lin	e limits.
New INTERIM -	N/A	N/A	2300, CLM05,	Field 4, Type of
FIRST CLAIM for			Type of Bill	Bill (TOB) last
continuing			(TOB), last	position = '2'
services, Use			position = '2',	example 112 for
frequency code			example 112	"Inpatient – 1st
(sequence code) 2 INTERIM –			for "Inpatient	Claim",
FIRST CLAIM			– 1st Claim",	Field 22 Patient
FIRST CLAIM				Status of 30 "Still
0.1.	N. / A	DT / A	2222 011425	Patient"
Submit second claim for	N/A	N/A	2300, CLM05,	Field 4, Type of
			Type of Bill last	Bill last position =
continuing services, Use			position = '3',	'3', example: 113
Frequency Code			example: 113	for "Inpatient – Cont. Claim"
(sequence code)			for "Inpatient – Cont. Claim"	Field 22 Patient
3, INTERIM -			Cont. Claim	Status of 30 "Still
CONTINUING				Patient"
CLAIM				ratient

	EDI 1500	Paper 1500	EDI UB	Paper UB
Interim billing				
Submit final claim for continuing services, Use Frequency Code (sequence code) 4, INTERIM - INTERIM - LAST CLAIM	N/A professional	N/A	2300, CLM05, Type of Bill last position = '4', example: 114 for "Inpatient – Last Claim", also required are Discharge Hour: 2300, DTP03 and Patient Discharge Status: 2300 CL103	Field 4, Type of

<u>Tips for Accurate Diagnosis Coding: How to Minimize Retrospective Chart Review</u>

We must obtain health status documentation from the diagnoses contained in claims data.

Why are retrospective chart reviews necessary?

Although the Plan captures information through claims data, certain diagnosis information is commonly contained in medical records but is not reported via claim submission. Complete and accurate diagnosis coding will minimize the need for retrospective chart reviews.

What is the significance of the ICD-10-CM Diagnosis code?

International Classification of Diseases-10th Edition-Clinical Modification (ICD-10-CM) codes are identified as 3 to 7 alpha-numeric codes used to describe the clinical reason for a patient's treatment and a description of the patient's medical condition or diagnosis (rather than the service performed).

- Chronic diseases treated on an ongoing basis may be coded and reported as many times as the patient receives treatment and care for the condition(s).
- Do not code conditions that were previously treated and no longer exist. However, history codes may be used as secondary codes if the historical condition or family history has an impact on current care or influences treatment.
- Per the ICD-10-CM Official Guidelines for Coding and Reporting (October, 1, 2015), providers must code all documented conditions that were present at time of the encounter/visit, and require or affect patient care treatment or management.

Have you coded for all chronic conditions for the enrollee?

Examples of disease conditions that should always be considered and included on the submission of the claim if they coexist at the time of the visit:

Amputation status Diabetes mellitus Multiple sclerosis Bipolar disorder Dialysis status Paraplegia Cerebral vascular disease Drug/alcohol psychosis Quadriplegia COPD Drug/alcohol dependence Renal failure HIV/AIDS Schizophrenia Chronic renal failure Congestive heart failure Hypertension Simple chronic bronchitis CAD Lung, other severe cancers Tumors and other cancers (Prostate, breast, etc.) Depression Metastatic cancer, acute leukemia

What are your responsibilities?

Physicians must accurately report the ICD-10-CM diagnosis codes to the highest level of specificity.

- For example, a diabetic with neuropathy should be reported with the following primary and secondary codes:
 - o E11.40 Diabetes with neurological manifestations and E08.40 for diabetic polyneuropathy

Accurate coding can be easily accomplished by keeping accurate and complete medical record documentation.

Documentation Guidelines

- Reported diagnoses must be supported with medical record documentation.
- Acceptable documentation is clear; concise, consistent, complete, and legible.

Physician Documentation Tips

- ✓ First list the ICD-10CM code for the diagnosis, condition, problem or other reason for the encounter visit shown in the medical record to be chiefly responsible for the services provided.
- ✓ Adhere to proper methods for appending (late entries) or correcting inaccurate data entries, such as lab or radiology results.
- ✓ Strike through, initial, and date. Do not obliterate.
- ✓ Use only standard abbreviations.
- ✓ Identify patient and date on each page of the record.
- ✓ Ensure physician signature and credentials are on each date of service documented.
- ✓ Update physician super bills annually to reflect updated ICD-10CM coding changes, and the addition of new ICD-10CM codes.

Physician Communication Tips

• When used, the SOAP note format can assist both the physician and record reviewer/coder in identifying key documentation elements.

SOAP stands for:

Subjective: How the patients describe their problems or illnesses.

Objective: Data obtained from examinations, lab results, vital signs, etc.

Assessment: Listing of the patient's current condition and status of all chronic conditions. Reflects how the objective data relate to the patient's acute problem.

Plan: Next steps in diagnosing problem further, prescriptions, consultation referrals, patient education, and recommended time to return for follow-up.

Supplemental Information:

Allergy Testing/Immunotherapy

AmeriHealth Caritas DC reimburses complete service codes that allow for combined billing of preparation and injection. Provision of allergen preparation and injection services may be reimbursed together.

Evaluation and management visit codes may be reimbursed in addition to allergen immunotherapy only if other identifiable services are provided and documented during the same visit.

Preparation of single dose vials, procedure code 95144, may be reimbursed only when an allergist is preparing extract to be injected by another physician. Preparation of a multiple dose vial may be reimbursed only once per treatment cycle using procedure codes 95145-95170.

Ambulatory Surgical Centers

Ambulatory Surgical Centers (ASC) are required to bill on CMS-1500 or 837 Format.

Multiple surgery deduction is paid at 100% of payment group rate for the primary procedure on line one, 50% of the payment group for the secondary procedure on line 2, 25% of the tertiary procedure on line 3, 25% for all subsequent procedures.

Medicaid payment for a single bilateral procedure in one day is 150 percent of the payment group rate. It is billed on line 1 of the claim using modifier 50.

<u>Procedure Code Modifiers</u>: The following procedure code modifiers are required with all transport procedure codes. The first place alpha code represents the origin and the second place alpha code represents the client's destination. Codes may be used in any combination unless otherwise noted.

- D Diagnostic or therapeutic site (other than physician's office or hospital)
- E Residential, domiciliary or custodial facility (other than skilled nursing facility)
- G Hospital-based dialysis facility (hospital or hospital-related)
- H Hospital
- I Site of transfer (e.g., airport or helicopter pad) between modes of ambulance transport
- J Non hospital-based dialysis facility
- N Skilled nursing facility
- P Physician's office (includes HMO non-hospital facility, clinic, etc.)
- R Residence
- S Scene of accident or acute event
- X (DESTINATION CODE ONLY) Intermediate stop at physician's office enroute to the hospital (includes HMO non-hospital facility, clinic, etc.)

Anesthesia

Anesthesia claims must be submitted via the CMS-1500 or electronic equivalent with the following information in each line or loop:

- Item 24D/Loop 2400 report the appropriate ASA procedure code and modifier (if applicable).
- Item 24F/Loop 2300 report the actual charged amount.
- Item 24G/Loop 2400 report the actual total anesthesia time in minutes.
- Fifteen (15) minute time increments will be used by the claims payment system to determine the payment from the actual total anesthesia time in minutes, as reported in 24G/Loop 2400.

Behavioral Health

Behavioral health providers will follow the same claim submission procedures as medical health care providers.

Chemotherapy

Effective July 1, 2013, AmeriHealth Caritas DC will require oncology providers to obtain prior authorization for chemo and/or any other specialty drugs, including injectables, from PerformRx via the process described below.

- 1. Select the appropriate prior authorization form, available online at www.amerihealthcaritasdc.com. [Hint: Click Providers at the top of the page and then click Forms on the left. Look for the specialty prior authorization forms under the heading "Pharmacy Authorization Forms."]
- 2. Complete the appropriate form and fax to PerformRx at 855-811-9332.
- 3. Upon approval by PerformRx, the requested drug will be shipped to your practice within 48 hours. Please indicate the appropriate mailing address on the prior authorization form at the time of your request.
- 4. You may choose to either:
 - a. Use your private stock and replace it with the shipment from PerformRx; OR,
 - b. Schedule services around the delivery of the shipment from PerformRx.

Durable Medical Equipment

Claims for durable medical equipment will be submitted via the same claim submission procedures as other medical services.

EPSDT Supplemental Billing Information

EPSDT Billing Guidelines - CMS 1500, UB-04 or Electronic 837 Format

EPSDT Billing Guidelines for Paper or Electronic 837 Claim Submissions

Providers billing for complete Early and Periodic Screening, Diagnosis, and Treatment (EPSDT) screens may bill using the <u>CMS 1500 or UB-04 paper claim forms or electronically, using the 837 format</u>.

Providers choosing to bill for complete EPSDT screens, including immunizations, on the CMS 1500 or UB-04 claim form or the 837 electronic formats must:

- Use Z76.1, Z76.2, Z00.121 or Z00.129 as the primary diagnosis code
- Accurate payment of EPSDT claims will be determined solely by the presence of EPSDT modifiers to identify an EPSDT Claim. Failure to append EPSDT modifiers will cause claims to be processed as non-EPSDT related encounters

- ➤ Use one of the individual age-appropriate procedure codes outlined on the most current EPSDT Periodicity Schedule (listed below), as well as any other EPSDT related service, e.g., immunizations, etc.
- ➤ Use EPSDT Modifiers as appropriate: EP Complete Screen; 52 Incomplete Screen; 90 Outpatient Lab; U1 Autism.
 - o Use U1 modifier in conjunction with CPT code 96110 for Autism screening
 - o CPT code 96110 without a U1 modifier is to be used for a Developmental screening

Age Appropriate Evaluation and Management Codes

(As listed on the current EPSDT Periodicity Schedule and Coding Matrix)

Newborn Care:

99460 Newborn Care (during the admission) 99463 Newborn (same day discharge)

New Patient:Established Patient:99381 Age < 1 yr</td>99391 Age < 1 yr</td>99382 Age 1-4 yrs99392 Age 1-4 yrs99383 Age 5-11 yrs99393 Age 5-11 yrs99384 Age 12-17 yrs99394 Age 12-17 yrs99385 Age 18-20 yrs99395 Age 18-20 yrs

Billing example: New Patient EPSDT screening for a 1 month old. The diagnosis and procedure code for this service would be:

- > Z76.2 (Primary Diagnosis)
- > 99381EP (E&M Code with "Complete" modifier)

Please consult the EPSDT Program Periodicity Schedule and Coding Matrix, as well as the Recommended Childhood Immunization Schedule for screening timeframes and the services required to bill for a complete EPSDT screen. Both are available in a printable PDF format online at the Provider Center at: www.keystonefirstpa.com

Completing the CMS 1500 or UB-04 Claim Form

The following blocks must be completed when submitting a CMS 1500 or UB-04 claim form for a complete EPSDT screen:

- ➤ EPSDT Referral Codes (when a referral is necessary, use the listed codes in the example below to indicate the type of referral made)
- Diagnosis or Nature of Illness or Injury
- Procedures, Services or Supplies CPT/HCPCS Modifier
- > EPSDT/Family Planning

^{*} Enter charges. Value entered must be greater than zero (\$0.00) including capitated services.

UB- 04	CMS 1500	Item	Description	C/R
37	10d	Reserved for Local Use	Enter the 2-character EPSDT Referral Code TS for referrals made or needed as a result of the screen.	
		EPSDT Referrals		C C C C C
18	N/A	Condition Codes	Enter the Condition Code A1 EPSDT	R
67	21	Diagnosis or Nature of Illness or Injury	When billing for EPSDT screening services, diagnosis code Z76.1, Z76.2, Z00.121 or Z00.129 (Routine Infant or Child Health Check) must be used in the primary field (21.1) of this block. Additional diagnosis codes should be entered in fields 21.2, 21.3, 21.4. An appropriate diagnosis code must be included for each referral. Immunization V-Codes are not required.	R
42	N/A	Revenue code	Enter Revenue Code 510	R
44	24D	Procedures, Services or Supplies CPT/HCPCS Modifier	Populate the first claim line with the age appropriate E & M codes along with the EP modifier when submitting a "complete' EPSDT visit, as well as any other EPSDT related services, e.g., immunizations	R
N/A	24H	EPSDT/Family Planning	Enter Visit Code 03 when providing EPSDT screening services.	R

Key:

- **Block Code** Provides the block number as it appears on the claim.
- > **C** Conditional must be completed if the information applies to the situation or the service provided.
- **R** Required must be completed for all EPSDT claims.

Dental Referral

• In completing a dental referral, providers should advise the child's parent or guardian that a dental exam is required according to the periodicity schedule.

Family Planning

- Submit claims via CMS-1500, UB-04 or via 837 electronic format.
- AmeriHealth Caritas DC enrollees may access family planning services through any family
 planning clinic or provider without a referral. Some services may require prior
 authorization. Certain services such as sterilizations and hysterectomy require the
 submission of a consent form with the claim.

Family Planning (non-obstetric)

- Only one initial family planning visit per recipient per birth center can be reimbursed.
- Training on use of natural family planning methods is not reimbursable.
- Insertion or removal of Norplant is reimbursable in addition to a family planning initial or annual visit or an evaluation and management visit if all components of an evaluation and management visit are met and documented in addition to the Norplant services.
- Insertion of an IUD is reimbursable in addition to a family planning initial or annual visit or an evaluation and management visit if all components of an evaluation and management visit are met and documented in addition to the IUD service.
- Reimbursement for the IUD device is covered using the appropriate J-code or HCPCS procedure code, including J7300, J7302, J7306, and J7307. Procedure code 99070 is not an appropriate code and cannot be reimbursed for an IUD.
- Removal of an IUD is reimbursable when performed as a separate procedure. No visits can be reimbursed on the same day to the same provider.
- Family planning procedure codes are not reimbursable on the same date of service to the same recipient with any evaluation and management procedure codes.

Home Health Care (HHC)

- Effective October 1, 2015, all home health care agencies will be required to submit claims utilizing the uniform bill for institutional providers (UB-04) or its electronic equivalent (837I) when submitting EDI claims.
- The Department of Health Care Finance and the Centers for Medicare & Medicaid Services requires all home health care agencies to submit claims utilizing the uniform bill for institutional providers (UB-04). Historically, AmeriHealth Caritas DC has allowed home health care agencies to submit using either the CMS-1500 (or its electronic equivalent 837P) OR the uniform bill for institutional providers (UB-04) or its electronic equivalent 837I.
- Effective October 1, 2015, regardless of the claim date of service, AmeriHealth Caritas DC
 will require all home health care agencies to submit their claims using the uniform bill for
 institutional providers (UB-04) or its electronic equivalent 837I.

Hospital Outpatient Diagnostic Services

- Hospital outpatient diagnostic services provided one to three days prior to an inpatient admission at the same hospital are not separately payable and should be billed as part of the inpatient stay. Diagnostic services are defined by revenue code. Additionally, all hospital outpatient services that occur on the same day as an inpatient admission at the same hospital are considered part of the inpatient stay and are not separately payable.
- For each outpatient hospital services, AmeriHealth Caritas DC will reimburse according to the individual provider contract rates. As a reminder, enrollees should be referred to

LabCorp for outpatient lab services. For more information on LabCorp, please visit www.labcorp.com or call 1-888-LABCORP.

Immunizations

 Please refer to the AmeriHealth Caritas DC website at www.amerihealthcaritasdc.com and to the HEDIS coding and documentation guidelines available behind the secure log-in for NaviNet.

Injectable Drugs

All specialty drugs and injectables currently require prior authorization from PerformRx via the process described below:

- 1. Select the appropriate prior authorization form, available online at www.amerihealthcaritasdc.com. [Hint: Click Providers at the top of the page and then click Forms on the left. Look for the specialty prior authorization forms under the heading "Pharmacy Authorization Forms."]
- 2. Complete the appropriate form and fax to PerformRx at 1-855-811-9332.
- 3. Upon approval by PerformRx, the requested drug will be shipped to your practice within 48 hours. Please indicate the appropriate mailing address on the prior authorization form at the time of your request.
- 4. You may choose to either:
 - a. Use your private stock and replace it with the shipment from PerformRx; OR,
 - b. Schedule services around the delivery of the shipment from PerformRx.

Injectable medications are reimbursed by billing the appropriate A, J, Q, S or HCPCS procedure code when a provider purchases and administers the medication in the office. Providers must enter the National Drug Code (NDC) on the claim when billing for any injectable medication.

All drugs billed are required to be submitted with NDC information and may be submitted via CMS-1500 or 837 electronic format. For 837I claims, submit only one NDC per line; Emdeon considers only the first NDC on a claim line. Refer to NDC instructions in Supplemental Information section.

The NDC number and the HCPCS code for drug products are required on both the 837 format and the CMS-1500 for reimbursable medications. Claims submitted without NDC information and a valid HCPCS code will be denied.

Maternity

- Prenatal care providers are expected to complete the DC Collaborative Obstetrical Authorization & Initial Assessment form to assess risk for each expectant mother.
- The form is available on our website at www.amerihealthcaritasdc.com>Providers>Forms>OBauthorization/notification form.
- The completed form must be submitted to Bright Start through the JIVA system via NaviNet within seven calendar days of the date of the prenatal visit as indicated on the form. Upon submission of the online form, you will receive an authorization number for your obstetrics visits for your patient.
- Conditions related to the prenatal period must be billed as prenatal visits. Services provided during the pregnancy that are not related to the pregnancy diagnosis code may be billed as evaluation and management visits with the appropriate non-pregnancy diagnosis code. Prenatal hospital visits in the obstetrical unit for a length of stay less than 24 hours are billed with the appropriate evaluation and

- management observation codes. The Prenatal Risk Screening should be offered at the first prenatal visit. The prenatal visit that includes completion of the Prenatal Risk Screening is reimbursed once per pregnancy by billing procedure code H1001, add modifier TG if the screening is completed during the first trimester.
- Prenatal visits must be billed using H1001 or other acceptable codes. Venipuncture, specimen
 handling and transportation, urinalysis and H&H are included in the prenatal visit reimbursement. To
 prevent inappropriate claim denials, providers are advised to bill prenatal visits as they occur.

Maternity Birthing Center (obstetric)

• The procedure code is H1000. Manual or automated urine, hemoglobin and hematocrit tests performed as part of an evaluation and management visit are not reimbursed in addition to the evaluation and management visit. The provider may not bill for them as separate procedures. Conditions related to the prenatal period must be billed as prenatal visits. Services provided during the pregnancy that are not related to the pregnancy diagnosis code may be billed as evaluation and management visits with the appropriate non-pregnancy diagnosis code. To prevent inappropriate claim denials, providers are advised to bill prenatal visits as they occur. The Prenatal Risk Screening should be offered at the first prenatal visit. The prenatal visit that includes completion of the Prenatal Risk Screening is reimbursed once per pregnancy by billing procedure code H1001, add modifier TG if the screening is completed during the first trimester. H1001 is included in the total number of prenatal visits. Do not bill H1001 with a modifier 22. This is not a valid modifier for this code.

Maternity Delivery

Delivery procedure codes 59410, 59515, 59614, and 59622 include immediate postpartum services
within the delivery hospitalization. Deliveries of less than 20 full weeks gestation are billed using
procedure codes 59820 or 59821, not a delivery procedure code. When there is a vaginal delivery
followed by a cesarean section, the provider must bill both the procedure code for the vaginal
delivery and the procedure code for the cesarean section with a modifier 22 on the same claim form.

Maternity Fetal Bio-Physical Profile

• If more than two biophysical profiles are required, the additional biophysical profiles must be billed with a modifier 22. A report must be submitted with the claim that documents the medical necessity for the biophysical profile and the result of each component. Without all of these components and proper documentation, the claim will be denied.

Pain Management

Please note, anesthesiologists must also be credentialed to provide pain management services to enrollees of AmeriHealth Caritas DC.

Routine postoperative pain management, except for continuous epidural, is not reimbursable to the anesthesiologist. Pain management by epidural catheter on the days after the catheter insertion for obstetrical anesthesia may be reimbursed using procedure code 01996 with no time increments.

Physical/Occupational and Speech Therapies

Enrollees are entitled to 12 physical, 12 occupational, and 12 speech therapy outpatient visits within a calendar year without prior authorization. A prescription or order from the Enrollee's PCP is recommended for the initial visit to the therapist.

Once the Enrollee exceeds the 12 visits of physical, occupational, and/or speech therapy, an authorization is required to continue services.

Therapy services may be billed on a UB-04 or CMS 1500 claim form or via 837 electronic format.

Pre-Admission Testing

Hospital outpatient services furnished during the one- or three-day window (as applicable to the facility type) prior to an inpatient admission are not separately payable. Separate claims submitted for such services will be denied.

Services that are billed/coded inappropriately for any other reason may also result in:

- Rejection or denial of the claim
- Recoupment of claim payment

Hospitals that are subject to a one-day window (instead of three days) are:

- Psychiatric hospitals and units;
- Inpatient rehabilitation hospitals and units;
- Long-term care hospitals;
- Children's hospitals;
- Cancer hospitals.

Long-Acting Reversible Contraception (LARC) Program codes will be separately payable even when service dates occur within the one day or three day window prior to admission.

Sterilization

The use of hysteroscopic tubal occlusion for permanent female sterilization to be clinically proven and, therefore, medically necessary for women desirous of permanent birth control by bilateral occlusion of the fallopian tubes.

An hysterosalpingogram to be clinically proven and, therefore, medically necessary when performed no earlier than three months post-insertion of the occlusive device to verify correct placement and complete tubal occlusion.

See www.CMS.gov for a complete list.

Termination of Pregnancy

Not a covered benefit.

Transplants

AmeriHealth Caritas DC covers pre-transplant work-ups, including evaluations, and post-transplant services after discharge from the transplant-related admission. The transplant and related inpatient

services are covered by the District's fee-for-service Medicaid program and must be billed to DC Medicaid.

Vision Care Exams

Medicaid does not reimburse both an evaluation and management visit and a general ophthalmological visit on the same day for the same enrollee without a referral for the general ophthalmological visit. As a reminder, vision care is not a covered benefit for Alliance enrollees.

Vision Claims

Vision Provider Services is available at 1-855-704-0437.

Weight Assessment and Counseling for Nutritional and Physical Activity (Child/Adolescent)

Please refer to the AmeriHealth Caritas DC website at www.amerihealthcaritasdc.com and to the HEDIS coding and documentation guidelines available behind the secure log-in for NaviNet.

Well Child Visits

Please refer to the AmeriHealth Caritas DC website at www.amerihealthcaritasdc.com and to the HEDIS coding and documentation guidelines available behind the secure log-in for NaviNet.

Women's Preventive Health Services

Please refer to the AmeriHealth Caritas DC website at www.amerihealthcaritasdc.com and to the HEDIS coding and documentation guidelines available behind the secure log-in for NaviNet.

Provider Preventable Conditions and Critical Incidents

All critical incidents require notification to the Plan immediately or as reasonably possible following the incident. A critical incident includes but is not limited to the following incidents:

- Unexpected death of an enrollee, including deaths occurring in any suspicious or unusual manner, or suddenly when the deceased was not attended by a physician;
- Suspected physical, mental or sexual mistreatment, abuse and/or neglect of an enrollee;
- Suspected theft or financial exploitation of an enrollee;
- Severe injury sustained by an enrollee;
- Medication error involving an enrollee; or
- Inappropriate/unprofessional conduct by a provider involving an enrollee.

In addition to the list above, critical incidents include Sentinel and Never events as defined below:

- Sentinel Event Real-time identification of an unexpected occurrence that causes an enrollee death or serious physical or psychological injury, or risk thereof, that included permanent loss of function. This includes medical equipment failures that could have caused a death and all attempted suicides. These events are referred to as "sentinel" because they signal the need for immediate investigation and response. Please note, the terms "sentinel event" and "medical error" as not synonymous; not all sentinel events occur because of an error and not all errors result in sentinel events. Examples of a sentinel event include:
 - o Maternal death after delivery.

- o Suicide while inpatient.
- **Never Event** Reportable adverse events that are serious, largely preventable, and of concern to both the public and health care providers for the purpose of public accountability. These events are clearly identifiable and measurable. Never events are also considered sentinel events, as defined above. Examples of Never Events include:
 - o Surgery performed on the wrong patient.
 - o Surgery on the wrong body part.
 - o Unintended retention of a foreign object after surgery.

Health Care Acquired Conditions (HCAC)

The category of Health Care Acquired Conditions (HCAC) applies to Medicaid inpatient hospital settings only. Under this category, the Plan does not reimburse providers for procedures when any of the following conditions are not present upon admission in an inpatient setting, but subsequently acquired in that setting:

- Foreign Object Retained After Surgery
- Air Embolism
- Blood Incompatibility
- Catheter Associated Urinary Tract Infection
- Pressure Ulcers (Decubitus Ulcers)
- Vascular Catheter Associated Infection
- Mediastinitis After Coronary Artery Bypass Graft (CABG)
- Hospital Acquired Injuries (fractures, dislocations, intracranial injury, crushing injury, burn and other unspecified effects of external causes)
- Manifestations of Poor Glycemic Control
- Surgical Site Infection Following Certain Orthopedic Procedures
- Surgical Site Infection Following Bariatric Surgery for Obesity
- Deep Vein Thrombosis and Pulmonary Embolism Following Certain Orthopedic Procedures Except for Pediatric and Obstetric Populations

Reporting of critical incidents is required for all health plan enrollees.

AmeriHealth Caritas District of Columbia monitors the quality and appropriateness of care provided to its enrollees by hospitals, clinics, physicians, home health care agencies and other providers of health care services. The purpose of monitoring care is to identify those unusual and unexpected occurrences involving death or serious physical or psychological injury, or the risk thereof, or which otherwise adversely affects the quality of care and service, operations, assets, or the reputation of the Plan. .

AmeriHealth Caritas District of Columbia's goals are to:

- Have a positive impact on improving patient care, treatment and services and prevent unusual occurrences;
- Focus the attention of the organization on understanding the causes that underlie the
 event, and on changing systems and processes to reduce the probability of such an event
 in the future; and,
- Increase general knowledge about unusual occurrences, their causes and strategies for

prevention.

Reporting Critical Incidents

Providers are expected to report critical incidents, as described above, to the Plan in real-time. The Plan recognizes that the safety of the involved enrollee is the primary goal of the treating practitioner; therefore, allowance is made for the stabilization of the enrollee prior to reporting. All critical incidents must be reported to the Plan within 24 hours of occurrence through the identified critical incident reporting process noted earlier.

AmeriHealth Caritas District of Columbia will not take punitive action or retaliate against any person for reporting occurrence critical incident. The practitioners involved will be offered the opportunity to present factors leading to the event and to respond to any questions arising from the review of the critical incident.

Once an AmeriHealth Caritas District of Columbia staff member identifies or is notified of a critical incident, as defined above, the following procedures will take place to investigate and address the occurrence.

Reporting Provider Preventable Conditions

Please refer to the "Claims Submission Protocols and Standards" section of the *Provider Manual* for more information regarding AmeriHealth Caritas District of Columbia's policy on provider preventable conditions and how to report such conditions via the claims process.

To report suspected fraud, waste or abuse, follow one of the below options:

- Call the toll-free Fraud Waste and Abuse Hotline at 1-866-833-9718;
- E-mailing to FraudTip@amerihealthcaritasdc.com; or,
- Mailing a written statement to Special Investigations Unit, AmeriHealth Caritas District of Columbia, 200 Stevens Drive, Philadelphia, PA, 19113.

Reimbursement Policy

Multiple Surgical Reduction Payment Policy

The Plan adheres to the following payment procedure:

- When two or more surgical inpatient or outpatient procedures are performed by the same practitioner on the same day, the practitioner will be reimbursed at 100% for the highest allowable payment for one procedure and 25% for the second highest paying procedure, with no payment for additional procedures.
- When two or more surgical inpatient or outpatient procedures are performed by the same facility on the same day, the facility will be reimbursed at 100% for the highest allowable payment for one procedure and no payments made for additional procedures.
- When two or more surgical procedures are performed and anesthesia is provided by the same anesthesiologist during the <u>same period of hospitalization</u>, the anesthesiologist will be reimbursed at 100% for the highest allowable payment for one procedure and 25% for the second highest paying procedure, with no payment for additional procedures.
- When two or more surgical procedures are performed during the <u>same surgical event</u>, and anesthesia is provided by the same anesthesiologist, the anesthesiologist should bill for the

highest billable anesthesia procedure code. All anesthesia time must be allotted to that single anesthesia procedure code. No payment will be made for additional anesthesia procedures provided during that surgical event, with the exception of codes 01967, 01968, and 01969.

Prospective Claims Editing Policy

- AmeriHealth Caritas District of Columbia's claim payment policies, and the resulting edits, are based on guidelines from established industry sources such as the Centers for Medicare and Medicaid Services (CMS), the American Medical Association (AMA), State regulatory agencies and medical specialty professional societies. In making claim payment determinations, the health plan also uses coding terminology and methodologies that are based on accepted industry standards, including the Healthcare Common Procedure Coding System (HCPCS) manual, the Current Procedural Terminology (CPT) codebook, the International Statistical Classification of Diseases and Related Health Problems (ICD) manual and the National Uniform Billing Code (NUBC).
- Other factors affecting reimbursement may supplement, modify or in some cases, supersede medical/claim payment policy. These factors may include, but are not limited to: legislative or regulatory mandates, a provider's contract, and/or an enrollee's eligibility to receive covered health care services.

Submit claims and all appropriate forms to:

AmeriHealth Caritas DC/Medicaid Attn: Claims Processing Department P.O. Box 7342 London, KY 40742

Field #	CMS-1500 (02/12) Field/Data Element	"Reject Statement" (Reject Criteria)
2	Patient's Name	"Enrollee name is missing or illegible." (If first and/or last name are missing or illegible, the claim will be rejected.)
3	Patient's Birth Date	"Enrollee date of birth (DOB) is missing. " (If missing month and/or day and/or year, the claim will be rejected.)
3	Patient's Birth Sex	"Enrollee's sex is required." (If no box is checked, the claim will be rejected.)
4	Insured's Name	"Insured's name missing or illegible." (If first and/or last name is missing or illegible, the claim will be rejected.)
5	Patient's Address(number, street, city, state, zip+4) phone	"Patient address is missing." (If street number and/or street name and/or city and/or state and/or zip+4 are missing, the claim will be rejected.)
6	Patient Relationship to Insured	"Patient relationship to insured is required." (If none of the four boxes are selected, the claim will be rejected.)
7	Insured's Address(number, street, city, state, zip+4) phone	"Insured's address is missing." (If street number and/or street name and/or city and/or state and/or zip+4 are missing, the claim will be rejected.)
17- 17b	Ordering, Rendering and Prescribing (ORP)	"Ordering nor Referring Provider NPI missing." (The claim will be rejected.)
21	Information related to Diagnosis/Nature of Illness/Injury	"Diagnosis code is missing or illegible." (The claim will be rejected.)
23	Clinical Laboratory Improvement Amendments (CLIA)	"CLIA certificate is missing." (The claim will be rejected.)
24	Supplemental Information	"National Drug Code (NDC) data is missing/incomplete/invalid." (The claim will be rejected if NDC data is missing incomplete, or has an invalid unit/basis of measurement.)
24A	Date of Service	"Date of service (DOS) is missing or illegible." (The claim will be rejected if both the" From" and "To" DOS are missing. If both "From" and "To" DOS are illegible, the claim will be

Field #	CMS-1500 (02/12) Field/Data Element	"Reject Statement" (Reject Criteria)
		rejected. If only the "From" or "To" DOS is billed, the other DOS will be populated with the DOS that is present.)
24B	Place of Service	"Place of service is missing or illegible." (Claim will be rejected.)
24D	Procedure, Services or Supplies	"Procedure code is missing or illegible." (Claim will be rejected.)
24E	Diagnosis Pointer	"Diagnosis (DX) pointer is required on line" [lines 1-6]. (For each service line with a "From" DOS, at least one diagnosis pointer is required. If the DX pointer is missing, the claim will be rejected.)
24F	Line item charge amount	"Line item charge amount is missing on line" [lines 1-6]. (If a value greater than or equal to zero is not present on each valid service line, claim will be rejected.)
24G	Days/Units	"Days/units are required on line" [lines 1-6]. (For each line with a "From" DOS, days/units are required. If a numeric value is not present on each valid service line, claim will be rejected.)
24J	Rendering Provider identification	"National provider identifier (NPI) of the servicing/rendering provider is missing, or illegible." (If NPI is missing or illegible, claim will be rejected.)
26	Patient Account/Control Number	"Patient Account/Control number is missing or illegible" (If missing or illegible, claim will reject)
27	Assignment Number	"Assignment acceptance must be indicated on the claim." (If "Yes" or "No" is not checked, the claim will be rejected.)
28	Total Claim Charge Amount	"Total charge amount is required." (If a value greater than or equal to zero is not present, the claim will be rejected.)
31	Signature of physician or supplier including degrees or credentials	"Provider name is missing or illegible." (If the provider name, including degrees or credentials, and date is missing or illegible, the claim will be rejected.)
33	Billing Provider Information and Phone number	"Billing provider name and/or address is missing or incomplete." (If the name and/or street number and/or street name and/or city and/or state and/or zip+4 are missing, the claim will be rejected.)

Field #	CMS-1500 (02/12) Field/Data Element	"Reject Statement" (Reject Criteria)
33	Billing Provider Information and Phone number	"Field 33 of the CMS1500 claim form requires the provider's physical service address including the full 9 character ZIP code + 4." (If a PO Box is present, the claim will be rejected.)

<u>Most Common Claims Errors for UB-04</u>

Field #	UB-04 Field/Data Element	"Reject Statement" (Reject Criteria) Effective January 1, 2018
1	Billing Provider Name, Address and Telephone Number	"Billing provider name and/or address missing or incomplete." (If the name and/or street number and/or street name and/or city and/or state and/or zip are missing, the claim will be rejected.)
1	Billing Provider Name, Address and Telephone Number	"Field 1 of the UB04 claim form requires the provider's physical service address." (If a PO Box is present, the claim will be rejected.)
3a	Patient Account/ Control Number	"Patient account/control number is missing or illegible." (If the number is missing or illegible, the claim will be rejected.)
4	Type of Bill	If claim is a resubmission, include frequency code as the last digit. Include original claim number in Field 64. (If frequency code is missing or invalid, the claim will be rejected.)
8b	Patient Name	"Enrollee name is missing or illegible." (If first and/or last name are missing or illegible, the claim will be rejected.)
9а-е	Patient Address	"Patient address is missing." (If street number and/or street name and/or city and/or state and/or zip are missing, the claim will be rejected.)
10	Patient Birth Date	"Enrollee DOB is missing." (If missing month and/or day and/or year, the claim will be rejected.)
11	Patient Sex	"Enrollee's sex is required " (If missing, the claim will be rejected.)

Field #	UB-04 Field/Data Element	"Reject Statement" (Reject Criteria) Effective January 1, 2018
12	Admission Date	"Admission Date is missing or illegible." (Use the bill type table to identify if it is an inpatient (IP) or outpatient (OP) claim; If it is OP, do not reject claim. If it is IP and a valid date is not billed, the claim will be rejected.)
12	Admission Date	"Based on the date the claim was received, the admission date is a future date." (Use bill type table to identify if it is an IP or an OP claim. If it is OP, do not reject claim. If it is IP and a future date is billed, reject the claim.)
13	Admission Hour	"Admission hour is required." (Use bill type table to identify if it is an IP or OP claim. If it is OP, do not reject the claim. If it is IP and bill type is anything except 21x and a numeric value is not billed on the claim, the claim will be rejected.)
14	Admission Type	" Admission type is required. " (If a numeric value is not present, claim will be rejected.)
15	Point of Origin for Admission or Visit	"Point of Origin for admission or visit is missing." (If claim has any bill type except 14x and the field is blank, claim will be rejected.)
16	Discharge Hour	"Discharge hour is required." (Use type of bill table to determine if it is an IP or OP bill type. If IP, the frequency code is either 1 or 4, and this field is blank, claim will be rejected.)
17	Patient Discharge Status	"Patient discharge status is required." (If left blank, claim will be rejected.)
42	Revenue Code	"Revenue code is missing or illegible." (If the revenue code is missing or illegible, the claim will be rejected.)
45	Service Date	"DOS is missing or illegible." (Claim will be rejected if the field is blank on any service line and the claim is submitted with an OP bill type.)
45	Creation Date	"Creation date is missing or illegible." (If the creation date is missing or illegible, the claim will be rejected.)
46	Service Days/Units	"Days/units are required on line" [lines 1-22]. (For each line with a "From" DOS, days/units are required. If a numeric value is not present on each valid service line, the claim will be rejected.)
47	Line Item Charges	"Line item charge amount is missing on line" [lines 1-22]. (If a value greater than or equal to zero is not present, the claim will be rejected.)

Field #	UB-04 Field/Data Element	"Reject Statement" (Reject Criteria) Effective January 1, 2018
47	Total Charges	" Total charge amount is missing. " (If a value greater than or equal to zero is not present, the claim will be rejected.)
50	Payer	"Payer name is required." (If left blank, the claim will be rejected.)
52	Release of Information	"Valid release of information certification indicator is required." (If blank or invalid, the claim will be rejected.)
53	Assignment of Benefits	"Valid assignment of benefits certification indicator is required." (If blank or invalid, the claim will be rejected.)
58	Insured's Name	"Enrollee name is missing or illegible. " (If first and/or last name are missing or illegible, the claim will be rejected.)
59	Patient's Relationship	"Valid patient's relationship to insured is required." (If blank or invalid, the claim will be rejected.)
64	Document Control Number (DCN)	If claim is a resubmission, include the original claim number. Note: include frequency code in Field 4. (If original claim number is missing or invalid, the claim will be rejected.)
67A-Q	Other Diagnosis Codes and Present on Admission Indicator	"Diagnosis codes are missing or illegible." (If diagnosis codes are missing or illegible, the claim will be rejected.)
69	Admitting Diagnosis Code	"Admitting diagnosis code is missing or illegible." (If it is an IP claim and field is blank or illegible, the claim will be rejected.)
70	Patient's Reason for Visit	"Patient's reason for visit is missing." (If the claim is OP and field is blank, the claim will be rejected.)
74	Other/Procedure Date	"Based on the date the claim was received, procedure date is a future date." (Use the bill type table to identify if it is an IP or an OP claim; If it is OP, do not reject the claim; If it is IP and a future date is billed, reject the claim.)
74	Other/Procedure Date	"Procedure date is missing or illegible." (Use bill type table to identify if it is an IP or and OP claim. If OP, do not reject the claim. If IP and a valid date is not billed, reject the claim.)
76	Attending Provider Identifiers: Name and NPI	"Attending physician name and/or number is missing." (If attending physician name or NPI number are missing, the claim will be rejected.)
76	Attending Provider Qualifier	"Attending provider qualifier is missing/invalid." (The claim will be rejected if the "Other provider ID" is present and either:

Field #	UB-04 Field/Data Element	"Reject Statement" (Reject Criteria)
		Effective January 1, 2018
		1.) The 'Qualifier' box is blank or
		2.) A qualifier other than 0B/1G/G2 is present.
76	Attending Provider Other ID#	"Attending Provider NPI is missing." (The claim will be rejected if qualifier is present and Other ID box is blank.)

NOTES

AmeriHealth Caritas District of Columbia complies with applicable federal civil rights laws and does not discriminate on the basis of race, color, national origin, age, disability, or sex.

English: ATTENTION: If you speak English, language assistance services, at no cost, are available to you. Call 1-800-408-7511 (TTY/TDD: 202-216-9885 or 1-800-570-1190).

Spanish: ATENCIÓN: si habla español, tiene a su disposición servicios gratuitos de asistencia lingüística. Llame al **1-800-408-7511** (TTY/TDD: 202-216-9885 o 1-800-570-1190).

Amharic: ማሳሰቢያ፡ አማርኛ መናገር የሚችሉ ከሆነ፣ ከከፍያ ነጻ የሆነ የቋንቋ ድጋፍ አገልግሎት ይቀርብልዎታል፡፡ በስልክ ቁጥር 1-800-408-7511 (TTY/TDD: 202-216-9885 ወይም 1-800-570-1190) ይደውሉ.

Arabic: ملحوظة: إذا كنت تتحدث اللغة العربية, فإن خدمات المساعدة اللغوية تتوافر لك بالمجان. اتصل برقم 1-800-408-7511 (رقم ماتف الصم والبكم 885-216-202-210 (TTY/TDD: 202-216).


French: ATTENTION: Si vous parlez français, des services d'aide linguistique sont à votre disposition sans frais. Appelez le 1-800-408-7511 (TTY/TDD: 202-216-9885 ou 1-800-570-1190).

Mandarin: ATTENTION: 注意:如果您说中文普通话/国语,我们可为您提供免费语言援助服务。请致电: 1-800-408-7511 (TTY/TDD: 202-216-9885 或 1-800-570-1190)。

Portuguese: ATENÇÃO: Se você fala português, estão disponíveis para você serviços de assistência linguística, sem nenhum custo. Ligue para 1-800-408-7511 (TTY/TDD: 202-216-9885 ou 1-800-570-1190).

Russia: ВНИМАНИЕ: Если вы говорите на русском языке, то вам доступны бесплатные услуги перевода. Звоните **1-800-408-7511 (TTY/TDD: 202-216-9885 или 1-800-570-1190)**.







ACDC-211353156-7